

Commonwealth of Virginia

VIRGINIA DEPARTMENT OF ENVIRONMENTAL QUALITY

1111 E. Main Street, Suite 1400, Richmond, Virginia 23219
P.O. Box 1105, Richmond, Virginia 23218
(800) 592-5482
www.deq.virginia.gov

Matthew J. Strickler Secretary of Natural Resources David K. Paylor Director (804) 698-4000

MEMORANDUM

TO: Regional Directors

Regional Air Permit Managers Regional Air Compliance Managers

Central Office Air Managers

CC: Jeffery A. Steers, Director of Central Operations

FROM: Michael G. Dowd, Director, Air and Renewable Energy Division [per email]

SUBJECT: Air Permitting Guidance Memo No. APG-350-Ch8 – Air Permit Guidance for

Control Technology Standards

DATE: August 31, 2020

Purpose:

This document updates the current Minor New Source Review manual chapter (Chapter 8 of both APG-350 and APG-350A) covering implementation of control technology standards particularly the Best Available Control Technology requirements in Article 6 of Chapter 80 of Virginia's Regulations for the Control and Abatement of Air Pollution. The revision updates the previous guidance based on new regulatory text, expands upon the previous guidance to include clarifications of the previous guidance, and provides information on questions/issues that frequently occur.

Electronic Copy:

Once effective, an electronic copy of this guidance will be available on:

• The Virginia Regulatory Town Hall under the Department of Environmental Quality (http://www.townhall.virginia.gov/L/gdocs.cfm?agencynumber=440);

Contact Information:

Please contact Patrick Corbett at 804-698-4016 or patrick.corbett@deq.virginia.gov with any questions regarding the application of this guidance.

Certification:

As required by Subsection B of § 2.2-4002.1 of the APA, the agency certifies that this guidance document conforms to the definition of a guidance document in § 2.2-4101 of the Code of Virginia.

Disclaimer:

This document is provided as guidance and, as such, sets forth standard operating procedures for the agency. However, it does not mandate any particular method nor does it prohibit any alternative method. If alternative proposals are made, such proposals should be reviewed and accepted or denied based on their technical adequacy and compliance with appropriate laws and regulations.

Chapter 8 - Control Technology Standards

REFERENCES

Definitions contained in 9VAC5-10-10, 9VAC5-50-250, and 9VAC5-80-1115 9VAC5-50-240 through 260 9VAC5-80-1190 DEQ permitting boilerplate procedures located at townhall.virginia.gov DEQ policy and guidance located at townhall.virginia.gov

A. Introduction

This chapter applies only to Best Available Control Technology (BACT) reviews conducted in accordance with Virginia's minor new source review program (referred to as Article 6). While BACT under Article 4 of Chapter 50 of the Regulations for the Control and Abatement of Air Pollution does not apply to toxic pollutants or Hazardous Air Pollutants (HAPs) regulated in Chapter 60, the process laid out in this chapter may be used to determine BACT for toxic pollutants (9VAC5-60-320) as necessary. For other permit programs, consult the applicable guidance such as APG-309 for Prevention of Significant Deterioration (PSD) BACT determinations.

The primary purpose of BACT in Article 6 is to optimize consumption of air quality increments (the allowed increase in air pollution for a given area), thereby enlarging the potential for future economic growth without significantly degrading air quality. The BACT decision must be achievable and takes into consideration "energy, environmental, and economic impacts and other costs" associated with application of different control systems to emissions units.

B. Best Available Control Technology (BACT) Applicability

BACT¹ is required when a new stationary source or project is required to get a new Article 6 permit approval. A new BACT determination is not triggered for permit exemptions or amendments². BACT applicability is a pollutant-by-pollutant review conducted in accordance with APG-354. APG-354 describes the process to identify the proposed affected emissions units; these affected emissions units are the subject of the BACT review³. The permitting applicability thresholds are dependent on the application under review (i.e., for a new stationary source or a project). Each affected emissions unit emitting a pollutant that is

¹ Jargon generally discusses BACT using BACT review, BACT analysis, BACT, or BACT determination, often interchangeably. The use of the words 'review' or 'analysis' indicate the process of reviewing the available information for a specific circumstance whereas 'determination' or just 'BACT' normally refer to the result of that review - the emissions limitation(s) that are the requirements placed on the affected emissions unit(s) in a permit. When an emissions unit is 'subject to BACT,' this means that information is reviewed and a determination of an emissions limitation is made pursuant to the regulatory provisions of BACT and this Chapter.

² An amendment to a previous permit limitation should be reviewed in accordance with the discussion in Section E.5.

³ Affected emissions units listed in 9VAC5-80-1105B are exempted from the provisions of Article 6. As noted in APG-354, emissions units exempted by this provision are not included in the list of affected emissions units that are subject to BACT.

subject to permitting is subject to BACT for that pollutant. A new BACT determination is triggered in each of the following instances (from 9VAC5-50-260B, C, and D):

- A new stationary source shall apply BACT for each regulated pollutant that would have an uncontrolled emission rate (UER) equal to or greater than the levels in 9VAC5-80-1105C. This requirement applies to each affected emissions unit in the new stationary source that emits the respective pollutant(s).
- A project shall apply BACT for each regulated pollutant with an increase in the UER equal to or greater than the levels in 9VAC5-80-1105 D. This requirement applies to each affected emissions unit in the project with an increase in UER for the respective pollutant(s). BACT does not apply to an emissions unit at an existing stationary source that is not included in the project and does not apply to "debottlenecked" units as that concept is not considered in the uncontrolled emission rate under the current Article 6 regulations.
- For phased construction permits, the determination of BACT shall be reviewed, and modified as appropriate, at the latest reasonable time which occurs no later than 18 months prior to commencement of construction of each independent phase. BACT for phased construction is further discussed in Section E.8.
- A BACT analysis must be submitted when an owner is requesting an extension to a
 previously issued Article 6 permit (9VAC5-80-1210D). This is discussed in Section
 E.8.

C. Best Available Control Technology (BACT) Requirements

BACT is applied to the emissions units in the application under review by DEQ. 9VAC5-80-1190.1.a requires DEQ to perform "a control technology review to determine if the emissions units will be designed, built and equipped to comply" with any applicable New Source Performance Standards (NSPSs) and BACT. The BACT requirement contained in 9VAC5-50-260A states that emissions "from any affected facility..." cannot exceed BACT "as reflected in any term or condition that may be placed upon the minor NSR permit approval for the facility." In 9VAC5-50-240A, the initial applicability sentence states the affected facilities are the "emissions units subject to the new source review program." This regulatory language continues in 9VAC5-50-260B and C to clarify that the BACT emissions limitations are for "any affected emissions units" in the new stationary source or project. The emissions units under consideration are those proposed emissions units in the application under review by DEQ and it is to those affected emissions units that BACT is applied.

A BACT determination revolves around the control technologies listed in the definition of BACT that are <u>applied to</u> the affected emissions unit under review or the <u>emissions unit identified in the application under DEQ's review</u>. BACT applies to each affected emissions unit and one of DEQ's obligations for issuing a permit approval is to ensure each emissions unit is designed to comply with BACT⁴. This language does not provide for wholesale replacement of an emissions unit, or a fundamental alteration of the emissions unit in the application under review. Adding or changing the raw materials utilized in the emissions unit, such as changing a proposed fuel from distillate oil to natural gas, is not allowed under

⁴ Paraphrased from 9VAC5-80-1190. The issued permit will need to contain permit requirements with the BACT emissions limitation(s).

Virginia's regulations⁵. This does not mean that DEQ cannot alter parameters of the emissions unit proposed. For example, a unit proposed to combust 0.5% sulfur distillate oil and subject to BACT will likely be required to combust the cleaner version of the same fuel (i.e., 0.0015% sulfur). The determination of how much of an alteration is allowed before changing the emissions unit is a highly specific case-by-case technical analysis. If a dispute arises, DEQ would utilize EPA's "redefining the source⁶" doctrine to determine the basic business purpose of the emissions unit. The permit writer will take a "hard look" at the parameters in question to determine the emissions unit's basic business purpose and whether or not it would be fundamentally altered by a particular BACT approach. It is important to note that use of EPA's redefining the source doctrine does not alter Virginia's Regulations. This "hard look" is to apply BACT to the affected emissions unit, not to consider whether or not the affected emissions unit can be replaced or to add or change the raw materials utilized in the emissions unit.

As defined in 9VAC5-50-250, BACT means an achievable emissions limitation (including a visible emission standard) based on the maximum degree of emission reduction for a pollutant emitted by each affected emissions unit. The review takes into account energy, environmental and economic impacts and other costs that are borne by the same source type⁷ in the same industry. In reviewing BACT costs, the permit writer may also consider the cost effectiveness of the incremental emissions reduction achieved between control technology alternatives (incremental cost⁸). In no event shall application of BACT result in emissions of any pollutant that would exceed the emissions allowed by any applicable standard in:

- New Source Performance Standards (9VAC5 Chapter 50, Article 5, 9VAC5-50-400 et seq.);
- National Emission Standards for Hazardous Air Pollutants (NESHAPs) (9VAC5 Chapter 60, Article 1, 9VAC5-60-60 et seq.);
- Maximum Achievable Control Technology standards (MACTs) (9VAC5 Chapter 60, Article 3, 9VAC5-60-90 et seq.);
- Existing Source rules (9VAC5-40-10 et seq.).9

regulation of the Board) and by commonsense (if an emissions unit's emissions cannot be above a Chapter 4 emissions limitation/standard, it follows that BACT, or the maximum reduction in emissions, cannot be less stringent than that already applicable emissions limitation).

⁵ Changing raw materials is also not included in EPA's top-down analysis as discussed in Chapter B of the 1990 NSR Manual.

⁶ Often DEQ personnel will utilize the phrase "redefining the source" broadly to convey the totality of the idea that the proposed affected emissions units are the subject to the BACT review. The phrase may be used to refer to the wholesale replacement prohibited by the Regulations or to refer to the EPA doctrine or both. Permit writers should attempt to avoid using this phrase when not specifically discussing the EPA doctrine.

⁷ "Source" is defined in 9VAC5-10-10 very vaguely and only obtains clarity when used for a specific purpose. For the application of BACT, source is best related to "emissions unit" as that is the basis of the rest of the BACT regulation and process. The use of 'source' as jargon is even more ambiguous as it is often used to describe the owner, the entire stationary source, or the emissions unit depending on the context. This word's flexible use was the crux of the issue at question in the case, Chevron U.S.A., Inc. v. Natural Resources Defense Council, Inc., 468 U.S. 837 (1984).

⁸ Incremental cost is usually discussed as the difference in annual costs (in dollars) of two competing control technologies divided by the difference in annual controlled pollutants (in tons) of those two control technologies. ⁹ Chapter 40 rules are not listed in the definition of BACT; however, BACT cannot be less stringent than an applicable Chapter 40 standard by both regulation (a permit cannot be issued if it provides for a violation of a regulation of the Board) and by commonsense (if an emissions unit's emissions cannot be above a Chapter 40

Regarding the parenthetical "including a visible emission standard," opacity does not have an exemption threshold in either 9VAC5-80-1105C or D. Therefore, BACT does not apply to opacity by itself; however, opacity is often used to create an emissions limitation representing the BACT determination. For an opacity limit to have a BACT citation, one of two requirements must be met. First, the affected emissions unit must be subject to BACT for a pollutant where visible emissions (VE) may be used to indicate compliance 10. For example, PM2.5 BACT for a boiler would probably result in a VE BACT limit as incomplete combustion of fuel results in both additional particulates and increased visible emissions. The other situation when a VE limit may have a BACT cite is when the selected control device's operation may be approximated by opacity. For example, a properly operated and maintained fabric filter/baghouse required as BACT should have no or very little visible emissions. If the baghouse were to have visible emissions, it can be expected that the control device is not operating properly and should be investigated. If a VE limit of 5% were determined to be reflective of proper control device operation, the condition would have a BACT cite. Where visible emissions represent proper operation of an emissions unit but that unit is not subject to BACT for any pollutant, the permit writer may place an appropriate VE limit on the affected emissions unit but should not use the BACT regulatory citation.

While BACT is defined as an emissions limitation, the definition allows for the use of design, equipment, work practice, or operational standards or a combination of them if there are technological or economic limitations on the application of measurement methodology that would make the imposition of an emission standard infeasible for a particular affected emissions unit. In these cases, the emission reduction should be described and evaluated to the extent possible. While no numeric emissions limitation would be included in the permit in this instance, the emissions after imposition of BACT work practices continue to be included in the emissions unit's potential to emit.

D. BACT Determinations

BACT, or the BACT determination, is an emissions limitation that is applicable to the respective affected emissions unit. Generally this emissions limitation is a numeric limit on the emissions of the applicable pollutant, such as pounds of NOx per hour or grains per dry standard cubic foot. In many cases, a condition is included in the permit requiring installation and operation of the control device identified as necessary to achieve the numeric emissions limitation. Where included in a permit, this condition is also a BACT emissions limitation. It is important to capture the BACT review and determination in the action's engineering analysis. This information is utilized to explain to DEQ staff the process utilized in the permit action and clearly explain the determination should questions or issues arise at a later date.

In many cases, experience with an applicant's industry category is sufficient to set BACT without further analysis. This approach is often referred to as "presumptive BACT." The permit writer reviews the BACT proposal and determines the acceptable emissions limitation based on the following:

¹⁰ Where a BACT determination relies on "no add-on controls," a VE limit may represent proper operation and maintenance for a variety of pollutants.

- applicable boilerplate procedures
- NSPS The new source performance standards (NSPS) in 40 CFR Part 60 establish the minimum performance for the emission control systems of various types of new sources. These standards are incorporated by reference in 9VAC5-50-400 et seq. NSPS "reflect the degree of emissions limitation and the percentage reduction achievable through application of the best technological system of continuous emission reduction which (taking into consideration the cost of achieving such emission reduction, any non-air quality health and environmental impact and energy requirements) the Administrator determines has been adequately demonstrated." These standards are subject to periodic review and are updated as necessary.
- Chapter 40 rules Control technology guidelines for existing sources are discussed in 9VAC5 Chapter 40 (9VAC5-40-10 through 9VAC5-40-8190), which contains rules, addressing general emission standards applicable to all sources as well as specific standards applicable to particular types of processes, operations, or equipment. These rules also serve as the minimum emission limits acceptable for new and modified stationary sources undergoing BACT analysis pursuant to 9VAC5-50-260. However, a number of Chapter 40 rules apply to certain areas in the Commonwealth and are not necessarily BACT for emissions units outside of those areas.
- Experience with the source category Often experience with an emissions unit type in a particular industry in the Regional Office is sufficient to determine BACT. In cases where the applicant's proposed BACT determination does not match with that experience, the permit writer might choose to limit a request for specific information to the presumptive control technology in lieu of a top-down analysis.
- BACT for other similar sources in Virginia The Article 6 BACT review is focused on BACT for other similar sources in Virginia. Virginia has many regions with differing air quality and economic issues warranting consideration in the BACT determination. Presumptive BACT in a boilerplate procedure is normally applicable to all areas of Virginia, with any specific considerations discussed in the respective procedure.
- NESHAP, MACT, and GACT¹¹ Issues can arise when considering NESHAP, MACT, or GACT standards for the emissions limitation for a BACT determination. First, MACT and GACT apply to affected sources, which are often made up of multiple emissions units. A comparison of the limit in the MACT/GACT rule to the emissions unit under review is necessary to ensure an apples to apples comparison. Similarly, BACT under Chapter 50 does not apply to HAPs. A MACT limiting Volatile HAP (VHAP) is not automatically BACT for VOC because the two pollutants regulated are not the same; however, a required control device should be applied to VOC in this case (assuming the device controls both VHAP and VOC). As noted in Section C, the BACT limit cannot be less stringent than an applicable MACT limit but care should also be used if multiple emission limits are included in the MACT/GACT rule.

¹¹ NESHAP – National Emission Standards for Hazardous Air Pollutants contained in 40CFR Part 61, MACT – Maximum Achievable Control Technology standards contained in 40CFR Part 63, GACT – Generally Available Control Technology standards contained in 40CFR Part 63 for area sources of HAPs

- Reasonably Available Control Technology (RACT) Requirements Reasonably Available Control Technology (RACT) is defined in 9VAC5-40-250C as the "lowest emission limit that a particular source is capable of meeting by the application of control technology that is reasonably available considering technological and economic feasibility." RACT is not applicable to new or modified sources. However, RACT technology must be considered in the BACT analysis. Due to the considerations of nonattainment areas in a RACT determination, these technologies may not be cost effective in attainment areas.
- RACT/BACT/LAER Clearinghouse (RBLC) The RBLC is often used to obtain
 information about possible control devices and the range of emissions after imposition
 of these devices. This information is critical when using a top-down process but may
 be used to confirm whether or not advances in control technologies have occurred. As
 Article 6 BACT is relative to Virginia, a direct comparison to the RBLC should be
 carefully considered.

In cases where BACT is not already identified via one of the mechanisms above, where the applicant disagrees with the presumptive BACT, or with "significant" increases in potential emissions (e.g., an Article 6 new major stationary source or major modification often referred to as "state major"), a formal BACT analysis becomes necessary. Procedures for the formal BACT analysis can be found in EPA's New Source Review Workshop Manual, October 1990 Draft, Chapter B (Appendix A).

A critical decision in the BACT analysis is the relative weight assigned to the energy, environmental, and economic impacts, allowing some flexibility in emission control requirements depending on local energy, environmental, and economic conditions and local preferences. For example, in an area with unusually high unemployment, the economic impacts may be weighted more heavily if the application of a strict BACT emission requirement would reduce jobs. On the other hand, if visibility protection is a major value of the area, then environmental impacts could be weighted more heavily. This flexible approach allows the permit writer to consider a number of local factors (for example the size of the plant, the amount of the air quality increment that would be consumed, and desired economic growth in the area) in deciding on a weighting scheme. State requirements, technical judgment, and the federal emission standards are the foundations for a BACT determination. Accordingly, it is not appropriate to assign state-wide weighting factors for these case-by-case determinations¹².

In many cases for Article 6 permitting, the BACT emissions limitation is based on "proper" or "good" operating and/or maintenance practices for the affected unit not an add-on control technology. This type of determination should still result in a numeric emissions limitation that is BACT for the affected emissions unit in units of measure appropriate for the emissions unit, such as pound per hour or pounds per gallon. Where an affected emissions unit does not

¹² In addition to this discussion about weighting, it is important to note that cost effectiveness is not a \$/ton line in the sand that is applicable to all units. Costs are judged against other similar facilities in the same industry. This presents sources with a level playing field, all other considerations being equal. A BACT determination should not provide one company a competitive advantage over another because of higher BACT operating costs.

have an add-on control and annual emissions are less than 0.5 ton per year, the permit writer should generally not include a numeric emissions limitation ¹³ and may not include an emissions limitation at all. Nothing regarding small emissions unit restricts DEQ's ability to require a numeric emissions limitation if deemed appropriate.

As indicated in the definition of BACT (9VAC5-50-250C), a non-numeric emissions limitation, such as a work practice, is acceptable if a numeric limitation cannot be technically or economically monitored. Many emissions units permitted under Article 6 are small in nature and do not warrant monitoring by a continuous emissions monitoring system (CEMS). BACT emission limitations must apply at all times, including during an emission unit's routine startup or shutdown. It is sometimes necessary to address these different operating modes with separate BACT determinations. However, for the majority of Article 6 applications, including "presumptive BACT," this practice is unnecessary. When it is necessary, it is customary to address BACT for startup and shutdown events of small (magnitude of emissions) emission units by requiring the minimization of emissions and by including any startup/shutdown emissions in the annual emissions limitation.

E. BACT Determination Considerations

The following paragraphs discuss different considerations that do not always apply to BACT analyses or fit neatly into a single category but occur frequently enough to justify discussing the topic briefly. The paragraphs are not interrelated.

1. Uncontrolled Emissions for BACT Determination

BACT applicability is calculated using the uncontrolled emissions rate of an affected emissions unit in accordance with APG-354. However, that rate may not represent how the owner intends a particular emissions unit to operate at the facility. The BACT determination should take into consideration the potential to emit of the emissions unit after imposition of proposed permit conditions. If the owner requests a restriction on operation, the lower potential emissions after imposition of the permit conditions should be used in determining whether or not a particular control option is cost effective or if other units permitted in Virginia are similar. However, this does not include any proposed control device but only operational restrictions. An applicant cannot utilize a less efficient control device to avoid installing a more efficient, and more expensive, control device that would otherwise be BACT. The consideration of proposed permit conditions does not affect the UER calculation for BACT applicability delineated in APG-354.

2. Control Costs

Whenever costs are considered in a BACT analysis, the permit writer should utilize EPA's Cost Control manual (https://www.epa.gov/economic-and-cost-analysis-air-pollution-regulations/cost-reports-and-guidance-air-pollution). This manual outlines the information

¹³ Some examples of when a numeric limitation might be used are when the unit is part of a limitation on a group of units, a numeric limitation furthers another goal of the permit such as avoidance of another program, or the units of the numeric limitation are not pound per hour.

¹⁴ As noted in Section B (BACT Applicability), future changes to those operational restrictions may trigger reconsideration of the original BACT determination. If a control device was improperly avoided, the BACT reconsideration would treat the affected emissions unit as if it had not been constructed.

included in developing the annual cost of control technologies to use in the numerator of the cost effectiveness calculation (\$/ton¹⁵). Cost line items that do not follow the Cost Control Manual should be rejected without documentation of their necessity in a particular case. Cost considerations include total cost effectiveness and incremental cost effectiveness.

3. Construction Without a Permit

Occasionally an emissions unit is constructed prior to applying for or obtaining a required Article 6 permit approval. The BACT analysis and determination cannot consider any costs or technical issues that occur simply because the unit was constructed without getting a permit. The Regulations require preconstruction permitting for this reason, among others, and applicants cannot be rewarded with a less stringent BACT determination because they violated the Regulations.

4. Modified Emissions Units

Emissions units typically operate for many years after initial installation and permitting. When an emissions unit is modified as part of a project that is subject to Article 6 permit approval, that unit becomes subject to a new BACT analysis and determination. Experience shows that often these units are sufficiently controlled based on the original BACT determination; however, a new BACT analysis may result in a new or more stringent BACT determination. As part of the BACT analysis the incremental cost of controlling emissions of the respective pollutant from the affected emissions unit may also be considered. This would entail judging the additional costs of one control technology to an alternative control device (or the current BACT emissions limitation). Generally, an emissions unit that is already controlled would likely retain the current BACT determination after considering the costs of removing the current control device and installing a different device unless the emissions increase was very large.

5. Changes to Permit Limits

An amendment to a previous permit limitation should be reviewed to determine if an owner utilized that limit to circumvent application of a more stringent control technology. The timing of this request is important in this analysis; however, a specific timeframe cannot be provided due to the widely varying case-specific circumstances involved. Where a requested change requires a new Article 6 approval, a new BACT analysis and determination is necessary, regardless of timing. While consideration may be given to the "nature and amount of the emissions," this new BACT analysis should be based on the full PTE of the affected emissions unit. Often, but not always, this review is extremely simple as regional experience can easily recognize that there will be no change in the BACT determination.

6. Control Device Removal

Occasionally an amendment application will be submitted stating the emissions unit can meet the permitted numeric BACT emissions limitation without operating the BACT

¹⁵ The manual does not cover the emissions controlled calculation (i.e., the denominator in cost-effectiveness) or whether or not something is cost-effective.

control device¹⁶. An applicant may wish to remove operation of the control device as a condition of the permit. In these cases, a new BACT analysis and determination is necessary. As the control device is already installed, cost effectiveness is generally not a consideration.¹⁷ Frequently in these situations, the original application contained information or assumptions that were incomplete or inaccurate. This situation may also occur when the permitted averaging period was flawed, usually too long to reflect proper control device operation. These two issues need to be strongly considered during the new BACT analysis and determination. It should be very rare that a new analysis would result in removal of a control device. Where the Regional Office believes this is appropriate, OAPP should be consulted prior to making a decision.

7. BACT for Extensions

When an owner submits an application for an extension of a permit approval, the permit writer should ensure the previous BACT determination remains appropriate. Where the previous determination was made pursuant to "presumptive BACT," a permit writer may verify that the presumptive determination has not changed. Where the previous BACT determination was based on a more in-depth review, including top-down, a similar review to the original should occur for each extension. In either circumstance, the application must address BACT in a manner appropriate to the situation. Generally, a more detailed review is necessary to validate BACT for more than one extension. Nothing here restricts a permit writer's ability to ask for more detailed information for any situation on a case-by-case basis.

8. Phased Construction

For phased construction (applications where construction will cease for more than 18 months between discrete parts of a new stationary source or project), the affected emissions units should be divided by the phase, with a BACT analysis done during the initial permit action for all affected emissions units. For each future phase, a BACT analysis must be submitted for each affected emissions unit in the upcoming, and all future, phases. The submittal should be as close to construction as possible; however, certain design and construction considerations require lead times. The longest period prior to commencing construction on any phase that a BACT analysis can be accepted is 18 months prior to commencing construction on the phase. If warranted in specific situations, the permit writer may ask for a justification as to why the analysis cannot be submitted closer to the proposed construction timeframe.

F. Drafting BACT Emissions Limitations

The BACT determination is an emissions limitation applicable to each affected emissions unit. Where the determination relies on a control device, a condition requiring installation

¹⁶ Requests to remove a required control device and increase the emissions limitation to "presumptive BACT" are not considered. BACT would not be made less stringent unless the previous limitation was proven unachievable.
¹⁷ This is the case because the original permit determination considered cost and determined it was cost-effective.
Of course, there may be extreme circumstances where the uncontrolled emissions are so different than originally proposed that continued operating costs may be considered; however, the capital costs, and cost recovery, of the unit are not considered as the device is already installed. Such a situation would result in drastically different permit conditions and emissions limitations regardless of revisiting BACT.

and operation of the control device is included in the permit. This requirement is an emissions limitation and is part of the BACT determination. BACT is laid out for certain emissions units in the applicable boilerplate procedures, NSPS, or via regional experience with an industry type. This "presumptive BACT" is expected to be sufficient in almost all circumstances.

The BACT emissions limitation is written using an averaging period and units of measure. Many factors go into determining the proper units of measure, including what add-on control technology, if any, is being applied, the affected emissions unit in question, and the selected compliance demonstration. Where presumptive BACT is utilized, the units and averaging period should maintain consistency with the procedure or NSPS. The averaging period may be impacted based on any other regulatory programs or steps that are involved, such as modeling and major NSR permitting avoidance. Where no averaging period is listed in the permit, the averaging period is the same as the compliance demonstration method listed in 9VAC5-50-20 and -50-30, usually the 40CFR51 Appendix M or 40CFR60 Appendix A test method.¹⁸

If a BACT determination results in work practices or operating restrictions that require the source to have a procedure for the operation, any requirement to develop that operating plan must utilize permit language that requires on-going compliance with the plan, such as "develop, maintain, and operate in accordance with..."

When writing a BACT limitation, the citation 9VAC5-50-260 must be included as an authority under the applicable condition(s). Occasionally a condition will cover multiple pollutants, not all of which are subject to BACT. While separating the pollutants into conditions based on BACT applicability is a possibility, this is not desirable. No issues with misrepresentation should occur as the engineering analysis documenting the permit writer's determination will clearly lay out which pollutants are subject to BACT.

Lastly, the BACT emissions limitation must be supported by appropriate monitoring and recordkeeping. This is a case-by-case decision; however, these additional conditions supporting the BACT emissions limitation do not have 9VAC5-50-260 as a regulatory authority cited in the permit.

Example 1

A facility proposes the use of miscellaneous metal parts coatings with a maximum VOC content of 2.5 lb/gallon. The permit writer knows similar facilities utilize coatings up to 3.5 lb/gallon and do not utilize add-on controls. Based on this information, the BACT determination could be 2.5 lb VOC per gallon of coating or another emissions limitation (e.g., lb/hr) based on the coating's VOC content. Given the facility has proposed the case-specific maximum VOC content, the BACT emissions limitation should not be based on a higher VOC content. The source proposing a particular set of coatings does not impact presumptive BACT for other facilities or for later applications at this facility.

¹⁸ This statement does not impact the use of credible evidence.

Example 2

An application is under review proposing to construct a new stationary source that will produce 22 MWe for sale to the energy grid. The project consists of two natural gas fired turbines, one heat recovery steam generator (HRSG), one 25 MMBtu/hr natural gas fired boiler, and one emergency diesel engine (2250 bhp). The new stationary source is subject to permitting for NOx. As the boiler is listed in 9VAC5-80-1105B, it is not included in the list of affected emissions units subject to BACT The application proposes selective catalytic reduction (SCR) for control of NOx for the turbines and HRSG. A review of Virginia permits for similar units indicates SCR has not been previously required. The permit writer determines SCR is the best control technology and an appropriate emission limit is written into the permit. A question arises as to whether or not the owner could install solar power in addition to or instead of the HRSG. Solar power generation is a completely different unit 19 and is not applied to the turbine-HRSG combination (the affected emissions unit) but replaces, or is in addition to, the unit. As discussed in Section C, the regulations do not allow the BACT determination to change the affected emissions units of the proposed project.

Example 3

The application in Example 2 has diesel fuel as a back-up fuel for the turbines and is subject to permitting for SO₂. Diesel fuel in the turbines and emergency engine containing 0.05% sulfur was proposed. The permit writer notes that NSPS IIII requires the engine to burn 0.0015% sulfur diesel fuel. BACT for an affected emissions unit cannot be less stringent than an applicable NSPS limit; therefore, SO₂ BACT for the engine is 0.0015% sulfur fuel. A review of other permits for other turbines combusting diesel indicates 0.0015% has been consistently considered BACT in Virginia. Based on this review, the permit writer makes a preliminary determination that SO₂ BACT for the turbines is 0.0015% sulfur fuel. The owner insists that 0.05% sulfur fuel is necessary for the turbines. The owner could attempt to justify the proposed fuel is necessary to the basic business purpose of the emissions unit via EPA's redefining the source doctrine. This claim should be viewed with extreme skepticism as other similar turbines in the Commonwealth do not have the same restriction. As a back-up fuel the permit should contain restrictions on the amount of diesel that can be combusted in the turbines. Without this permit condition, the BACT analysis must consider diesel fuel at 8,760 hours per year for all pollutants subject to permitting.

¹⁹ The term "emissions unit" is not used here because a solar generator is not an emissions unit at all.

Chapter 8 – Appendix A



Disclaimer:

This document was not produced by DEQ. Some of its content may not be in an accessible format pursuant to Section 508 of the federal Rehabilitation Act of 1973, as amended (29 U.S.C. § 794 (d)). Please call 800-592-5482 if you need assistance.

CHAPTER B

BEST AVAILABLE CONTROL TECHNOLOGY

I. INTRODUCTION

Any major stationary source or major modification subject to PSD must conduct an analysis to ensure the application of best available control technology (BACT). The requirement to conduct a BACT analysis and determination is set forth in section 165(a)(4) of the Clean Air Act (Act), in federal regulations at 40 CFR 52.21(j), in regulations setting forth the requirements for State implementation plan approval of a State PSD program at 40 CFR 51.166(j), and in the SIP's of the various States at 40 CFR Part 52, Subpart A - Subpart FFF. The BACT requirement is defined as:

"an emissions limitation (including a visible emission standard) based on the maximum degree of reduction for each pollutant subject to regulation under the Clean Air Act which would be emitted from any proposed major stationary source or major modification which the Administrator, on a case-by-case basis, taking into account energy, environmental, and economic impacts and other costs, determines is achievable for such source or modification through application of production processes or available methods, systems, and techniques, including fuel cleaning or treatment or innovative fuel combustion techniques for control of such pollutant. In no event shall application of best available control technology result in emissions of any pollutant which would exceed the emissions allowed by any applicable standard under 40 CFR Parts 60 and 61. If the Administrator determines that technological or economic limitations on the application of measurement methodology to a particular emissions unit would make the imposition of an emissions standard infeasible, a design, equipment, work practice, operational standard, or combination thereof, may be prescribed instead to satisfy the requirement for the application of best available control technology. Such standard shall, to the degree possible, set forth the emissions reduction achievable by implementation of such design, equipment, work practice or operation, and shall provide for compliance by means which achieve equivalent results."

During each BACT analysis, which is done on a case-by-case basis, the reviewing authority evaluates the energy, environmental, economic and other

costs associated with each alternative technology, and the benefit of reduced emissions that the technology would bring. The reviewing authority then specifies an emissions limitation for the source that reflects the maximum degree of reduction achievable for each pollutant regulated under the Act. In no event can a technology be recommended which would not meet any applicable standard of performance under 40 CFR Parts 60 (New Source Performance Standards) and 61 (National Emission Standards for Hazardous Air Pollutants).

In addition, if the reviewing authority determines that there is no economically reasonable or technologically feasible way to accurately measure the emissions, and hence to impose an enforceable emissions standard, it may require the source to use design, alternative equipment, work practices or operational standards to reduce emissions of the pollutant to the maximum extent.

On December 1, 1987, the EPA Assistant Administrator for Air and Radiation issued a memorandum that implemented certain program initiatives designed to improve the effectiveness of the NSR programs within the confines of existing regulations and state implementation plans. Among these was the "top-down" method for determining best available control technology (BACT).

In brief, the top-down process provides that all available control technologies be ranked in descending order of control effectiveness. The PSD applicant first examines the most stringent--or "top"--alternative. That alternative is established as BACT unless the applicant demonstrates, and the permitting authority in its informed judgment agrees, that technical considerations, or energy, environmental, or economic impacts justify a conclusion that the most stringent technology is not "achievable" in that case. If the most stringent technology is eliminated in this fashion, then the next most stringent alternative is considered, and so on.

The purpose of this chapter is to provide a detailed description of the top-down method in order to assist permitting authorities and PSD applicants in conducting BACT analyses.

II. BACT APPLICABILITY

The BACT requirement applies to each individual new or modified affected emissions unit and pollutant emitting activity at which a net emissions increase would occur. Individual BACT determinations are performed for each pollutant subject to a PSD review emitted from the same emission unit. Consequently, the BACT determination must separately address, for each regulated pollutant with a significant emissions increase at the source, air pollution controls for each emissions unit or pollutant emitting activity subject to review.

III. A STEP BY STEP SUMMARY OF THE TOP-DOWN PROCESS

Table B-1 shows the five basic steps of the top-down procedure, including some of the key elements associated with each of the individual steps. A brief description of each step follows.

III. A. STEP 1--IDENTIFY ALL CONTROL TECHNOLOGIES

The first step in a "top-down" analysis is to identify, for the emissions unit in question (the term "emissions unit" should be read to mean emissions unit, process or activity), all "available" control options. Available control options are those air pollution control technologies or techniques with a practical potential for application to the emissions unit and the regulated pollutant under evaluation. Air pollution control technologies and techniques include the application of production process or available methods, systems, and techniques, including fuel cleaning or treatment or innovative fuel combustion techniques for control of the affected This includes technologies employed outside of the United States. As discussed later, in some circumstances inherently lower-polluting processes are appropriate for consideration as available control alternatives. control alternatives should include not only existing controls for the source category in question, but also (through technology transfer) controls applied to similar source categories and gas streams, and innovative control technol ogi es. Technologies required under lowest achievable emission rate (LAER) determinations are available for BACT purposes and must also be included as control alternatives and usually represent the top alternative.

In the course of the BACT analysis, one or more of the options may be eliminated from consideration because they are demonstrated to be technically infeasible or have unacceptable energy, economic, and environmental impacts on a case-by-case (or site-specific) basis. However, at the outset, applicants

TABLE B-1. - KEY STEPS IN THE "TOP-DOWN" BACT PROCESS

STEP 1: IDENTIFY ALL CONTROL TECHNOLOGIES.

- LIST is comprehensive (LAER included).

STEP 2: ELIMINATE TECHNICALLY INFEASIBLE OPTIONS.

A demonstration of technical infeasibility should be clearly documented and should show, based on physical, chemical, and engineering principles, that technical difficulties would preclude the successful use of the control option on the emissions unit under review.

STEP 3: RANK REMAINING CONTROL TECHNOLOGIES BY CONTROL EFFECTIVENESS. Should include:

- control effectiveness (percent pollutant removed);
- expected emission rate (tons per year);
- expected emission reduction (tons per year);
- energy impacts (BTU, kWh);
- environmental impacts (other media and the emissions of toxic and hazardous air emissions); and
- economic impacts (total cost effectiveness, incremental cost effectiveness).

STEP 4: EVALUATE MOST EFFECTIVE CONTROLS AND DOCUMENT RESULTS.

- Case-by-case consideration of energy, environmental, and economic impacts.
- If top option is not selected as BACT, evaluate next most effective control option.

STEP 5: SELECT BACT

- Most effective option not rejected is BACT.

should initially identify all control options with potential application to the emissions unit under review.

III. B. STEP 2--ELIMINATE TECHNICALLY INFEASIBLE OPTIONS

In the second step, the technical feasibility of the control options identified in step one is evaluated with respect to the source-specific (or emissions unit-specific) factors. A demonstration of technical infeasibility should be clearly documented and should show, based on physical, chemical, and engineering principles, that technical difficulties would preclude the successful use of the control option on the emissions unit under review. Technically infeasible control options are then eliminated from further consideration in the BACT analysis.

For example, in cases where the level of control in a permit is not expected to be achieved in practice (e.g., a source has received a permit but the project was cancelled, or every operating source at that permitted level has been physically unable to achieve compliance with the limit), and supporting documentation showing why such limits are not technically feasible is provided, the level of control (but not necessarily the technology) may be eliminated from further consideration. However, a permit requiring the application of a certain technology or emission limit to be achieved for such technology usually is sufficient justification to assume the technical feasibility of that technology or emission limit.

111. C. STEP 3--RANK REMAINING CONTROL TECHNOLOGIES BY CONTROL EFFECTIVENESS

In step 3, all remaining control alternatives not eliminated in step 2 are ranked and then listed in order of over all control effectiveness for the pollutant under review, with the most effective control alternative at the top. A list should be prepared for each pollutant and for each emissions unit (or grouping of similar units) subject to a BACT analysis. The list should present the array of control technology alternatives and should include the following types of information:

- ! control efficiencies (percent pollutant removed);
- ! expected emission rate (tons per year, pounds per hour);
- ! expected emissions reduction (tons per year);
- ! economic impacts (cost effectiveness);
- ! environmental impacts (includes any significant or unusual other media impacts (e.g., water or solid waste), and, at a minimum, the impact of each control alternative on emissions of toxic or hazardous air contaminants);
- ! energy impacts.

However, an applicant proposing the top control alternative need not provide cost and other detailed information in regard to other control options. In such cases the applicant should document that the control option chosen is, indeed, the top, and review for collateral environmental impacts.

111. D. STEP 4--EVALUATE MOST EFFECTIVE CONTROLS AND DOCUMENT RESULTS

After the identification of available and technically feasible control technology options, the energy, environmental, and economic impacts are considered to arrive at the final level of control. At this point the analysis presents the associated impacts of the control option in the listing. For each option the applicant is responsible for presenting an objective evaluation of each impact. Both beneficial and adverse impacts should be discussed and, where possible, quantified. In general, the BACT analysis should focus on the direct impact of the control alternative.

If the applicant accepts the top alternative in the listing as BACT, the applicant proceeds to consider whether impacts of unregulated air pollutants or impacts in other media would justify selection of an alternative control option. If there are no outstanding issues regarding collateral environmental impacts, the analysis is ended and the results proposed as BACT. In the event that the top candidate is shown to be inappropriate, due to energy, environmental, or economic impacts, the rationale for this finding should be

documented for the public record. Then the next most stringent alternative in the listing becomes the new control candidate and is similarly evaluated. This process continues until the technology under consideration cannot be eliminated by any source-specific environmental, energy, or economic impacts which demonstrate that alternative to be inappropriate as BACT.

III. E. STEP 5--SELECT BACT

The most effective control option not eliminated in step 4 is proposed as BACT for the pollutant and emission unit under review.

IV. TOP-DOWN ANALYSIS DETAILED PROCEDURE

IV. A. IDENTIFY ALTERNATIVE EMISSION CONTROL TECHNIQUES (STEP 1)

The objective in step 1 is to identify all control options with potential application to the source and pollutant under evaluation. Later, one or more of these options may be eliminated from consideration because they are determined to be technically infeasible or to have unacceptable energy, environmental or economic impacts.

Each new or modified emission unit (or logical grouping of new or modified emission units) subject to PSD is required to undergo BACT review. BACT decisions should be made on the information presented in the BACT analysis, including the degree to which effective control alternatives were identified and evaluated. Potentially applicable control alternatives can be categorized in three ways.

- ! Inherently Lower-Emitting Processes/Practices, including the use of materials and production processes and work practices that prevent emissions and result in lower "production-specific" emissions; and
- ! **Add-on Controls**, such as scrubbers, fabric filters, thermal oxidizers and other devices that control and reduce emissions after they are produced.
- ! Combinations of Inherently Lower Emitting Processes and Add-on Controls. For example, the application of combustion and post-combustion controls to reduce NOx emissions at a gas-fired turbine.

The top-down BACT analysis should consider potentially applicable control techniques from all three categories. Lower-polluting processes should be considered based on demonstrations made on the basis of manufacturing identical or similar products from identical or similar raw materials or fuels. Add-on controls, on the other hand, should be considered based on the physical and chemical characteristics of the pollutant-bearing emission stream. Thus, candidate add-on controls may have been applied to a broad range of emission unit types that are similar, insofar as emissions

characteristics, to the emissions unit undergoing BACT review.

IV. A. 1. DEMONSTRATED AND TRANSFERABLE TECHNOLOGIES

Applicants are expected to identify all demonstrated and potentially applicable control technology alternatives. Information sources to consider include:

- ! EPA's BACT/LAER Clearinghouse and Control Technology Center;
- ! Best Available Control Technology Guideline South Coast Air Quality Management District;
- ! control technology vendors;
- ! Federal/State/Local new source review permits and associated inspection/performance test reports;
- ! environmental consultants;
- ! technical journals, reports and newsletters (e.g., JAPCA and the McIvaine reports), air pollution control seminars; and
- ! EPA's New Source Review (NSR) bulletin board.

The applicant should make a good faith effort to compile appropriate information from available information sources, including any sources specified as necessary by the permit agency. The permit agency should review the background search and resulting list of control alternatives presented by the applicant to check that it is complete and comprehensive.

In identifying control technologies, the applicant needs to survey the range of potentially available control options. Opportunities for technology transfer lie where a control technology has been applied at source categories other than the source under consideration. Such opportunities should be identified. Also, technologies in application outside the United States to the extent that the technologies have been successfully demonstrated in practice on full scale operations. Technologies which have not yet been applied to (or permitted for) full scale operations need not be considered available; an applicant should be able to purchase or construct a process or control device that has already been demonstrated in practice.

To satisfy the legislative requirements of BACT, EPA believes that the applicant must focus on technologies with a demonstrated potential to achieve the highest levels of control. For example, control options incapable of meeting an applicable New Source Performance Standard (NSPS) or State Implementation Plan (SIP) limit would not meet the definition of BACT under any circumstances. The applicant does not need to consider them in the BACT analysis.

The fact that a NSPS for a source category does not require a certain level of control or particular control technology does not preclude its consideration in the top-down BACT analysis. For example, post combustion NOx controls are not required under the Subpart GG of the NSPS for Stationary Gas Turbines. However, such controls must still be considered available technologies for the BACT selection process and be considered in the BACT analysis. An NSPS simply defines the minimal level of control to be considered in the BACT analysis. The fact that a more stringent technology was not selected for a NSPS (or that a pollutant is not regulated by an NSPS) does not exclude that control alternative or technology as a BACT candidate. When developing a list of possible BACT alternatives, the only reason for comparing control options to an NSPS is to determine whether the control option would result in an emissions level less stringent than the NSPS. If so, the option is unacceptable.

IV. A. 2. INNOVATIVE TECHNOLOGIES

Although <u>not required</u> in step 1, the applicant <u>may</u> also evaluate and propose innovative technologies as BACT. To be considered innovative, a control technique <u>must meet the provisions of 40 CFR 52.21(b)(19)</u> or, where appropriate, the applicable SIP definition. In essence, if a developing

technology has the potential to achieve a more stringent emissions level than otherwise would constitute BACT or the same level at a lower cost, it may be proposed as an innovative control technology. Innovative technologies are distinguished from technology transfer BACT candidates in that an innovative technology is still under development and has not been demonstrated in a commercial application on identical or similar emission units. In certain instances, the distinction between innovative and transferable technology may not be straightforward. In these cases, it is recommended that the permit agency consult with EPA prior to proceeding with the issuance of an innovative control technology waiver.

In the past only a limited number of innovative control technology waivers for a specific control technology have been approved. As a practical matter, if a waiver has been granted to a similar source for the same technology, granting of additional waivers to similar sources is highly unlikely since the subsequent applicants are no longer "innovative".

IV. A. 3. CONSIDERATION OF INHERENTLY LOWER POLLUTING PROCESSES/PRACTICES

Historically, EPA has not considered the BACT requirement as a means to redefine the design of the source when considering available control alternatives. For example, applicants proposing to construct a coal-fired electric generator, have not been required by EPA as part of a BACT analysis to consider building a natural gas-fired electric turbine although the turbine may be inherently less polluting per unit product (in this case electricity). However, this is an aspect of the PSD permitting process in which states have the discretion to engage in a broader analysis if they so desire. Thus, a gas turbine normally would not be included in the list of control alternatives for a coal-fired boiler. However, there may be instances where, in the permit authority's judgment, the consideration of alternative production processes is warranted and appropriate for consideration in the BACT analysis. A production process is defined in terms of its physical and chemical unit operations used to produce the desired product from a specified

set of raw materials. In such cases, the permit agency may require the applicant to include the inherently lower-polluting process in the list of BACT candidates.

In many cases, a given production process or emissions unit can be made to be inherently less polluting (e.g; the use of water-based versus solvent based paints in a coating operation or a coal-fired boiler designed to have a low emission factor for NOx). In such cases the ability of design considerations to make the process inherently less polluting must be considered as a control alternative for the source. Inherently lower-polluting processes/practice are usually more environmentally effective because of lower amounts of solid wastes and waste water than are generated with add-on controls. These factors are considered in the cost, energy and environmental impacts analyses in step 4 to determine the appropriateness of the additional add-on option.

Combinations of inherently lower-polluting processes/practices (or a process made to be inherently less polluting) and add-on controls are likely to yield more effective means of emissions control than either approach alone. Therefore, the option to utilize a inherently lower-polluting process does not, in and of itself, mean that no additional add-on controls need be included in the BACT analysis. These combinations should be identified in step 1 of the top down process for evaluation in subsequent steps.

IV. A. 4. EXAMPLE

The process of identifying control technology alternatives (step 1 in the top-down BACT process) is illustrated in the following hypothetical example.

Description of Source

A PSD applicant proposes to install automated surface coating process equipment consisting of a dip-tank priming stage followed by a two-step spray application and bake-on enamel finish coat. The product is a specialized electronics component (resistor) with strict resistance property specifications that restrict the types of coatings that may be employed.

List of Control Options

The source is not covered by an applicable NSPS. A review of the BACT/LAER Clearinghouse and other appropriate references indicates the following control options may be applicable:

Option #1: water-based primer and finish coat;

[The water-based coatings have never been used in applications similar to this.]

Option #2: low-VOC solvent/high solids coating for primer and finish coat;

[The high solids/low VOC solvent coatings have recently been applied with success with similar products (e.g., other types of electrical components).]

<u>Option #3</u>: **electrostatic spray application to enhance coating transfer efficiency**; and

[Electrostatically enhanced coating application has been applied elsewhere on a clearly similar operation.]

$\underline{0ption}$ #4: emissions capture with add-on control via incineration or carbon adsorber equipment.

[The VOC capture and control option (incineration or carbon adsorber) has been used in many cases involving the coating of different products and the emission stream characteristics are similar to the proposed resistor coating process and is identified as an option available through technology transfer.]

Since the low-solvent coating, electrostatically enhanced application, and ventilation with add-on control options may reasonably be considered for use in combination to achieve greater emissions reduction efficiency, a total of eight control options are eligible for further consideration. The options include each of the four options listed above and the following four combinations of techniques:

<u>Option #5</u>: low-solvent coating with electrostatic applications without ventilation and add-on controls;

<u>Option #6</u>: low-solvent coating without electrostatic applications with ventilation and add-on controls;

Option #7: electrostatic application with add-on control; and

Option #8: a combination of all three technologies.

A "no control" option also was identified but eliminated because the applicant's State regulations require at least a 75 percent reduction in VOC emissions for a source of this size. Because "no control" would not meet the State regulations it could not be BACT and, therefore, was not listed for consideration in the BACT analysis.

Summary of Key Points

The example illustrates several key guidelines for identifying control options. These include:

- ! All available control techniques must be considered in the BACT analysis.
- ! Technology transfer must be considered in identifying control options. The fact that a control option has never been applied to process emission units similar or identical to that proposed does not mean it can be ignored in the BACT analysis if the potential for its application exists.
- ! Combinations of techniques should be considered to the extent they result in more effective means of achieving stringent emissions levels represented by the "top" alternative, particularly if the "top" alternative is eliminated.

IV. B. TECHNICAL FEASIBILITY ANALYSIS (STEP 2)

In step 2, the technical feasibility of the control options identified in step 1 is evaluated. This step should be straightforward for control technologies that are demonstrated—if the control technology has been installed and operated successfully on the type of source under review, it is demonstrated and it is technically feasible. For control technologies that are not demonstrated in the sense indicated above, the analysis is somewhat more involved.

Two key concepts are important in determining whether an undemonstrated technology is feasible: "availability" and "applicability." As explained in more detail below, a technology is considered "available" if it can be obtained by the applicant through commercial channels or is otherwise available within the common sense meaning of the term. An available technology is "applicable" if it can reasonably be installed and operated on the source type under consideration. A technology that is available and applicable is technically feasible.

Availability in this context is further explained using the following process commonly used for bringing a control technology concept to reality as a commercial product:

- ! concept stage;
- ! research and patenting;
- ! bench scale or laboratory testing;
- ! pilot scale testing;
- ! licensing and commercial demonstration; and
- ! commercial sales.

A control technique is considered available, within the context presented above, if it has reached the licensing and commercial sales stage of development. A source would not be required to experience extended time delays or resource penalties to allow research to be conducted on a new technique. Neither is it expected that an applicant would be required to experience extended trials to learn how to apply a technology on a totally new and dissimilar source type. Consequently, technologies in the pilot scale testing stages of development would not be considered available for BACT review. An exception would be if the technology were proposed and permitted under the qualifications of an innovative control device consistent with the provisions of 40 CFR 52.21(v) or, where appropriate, the applicable SIP.

Commercial availability by itself, however, is not necessarily sufficient basis for concluding a technology to be applicable and therefore technically feasible. Technical feasibility, as determined in Step 2, also means a control option may reasonably be deployed on or "applicable" to the source type under consideration.

Technical judgment on the part of the applicant and the review authority is to be exercised in determining whether a control alternative is applicable to the source type under consideration. In general, a commercially available control option will be presumed applicable if it has been or is soon to be deployed (e.g., is specified in a permit) on the same or a similar source type. Absent a showing of this type, technical feasibility would be based on examination of the physical and chemical characteristics of the pollutant-bearing gas stream and comparison to the gas stream characteristics of the source types to which the technology had been applied previously. Deployment of the control technology on an existing source with similar gas stream characteristics is generally sufficient basis for concluding technical feasibility barring a demonstration to the contrary.

For process-type control alternatives the decision of whether or not it is applicable to the source in question would have to be based on an assessment of the similarities and differences between the proposed source and other sources to which the process technique had been applied previously. Absent an explanation of unusual circumstances by the applicant showing why a particular process cannot be used on the proposed source the review authority may presume it is technically feasible.

In practice, decisions about technical feasibility are within the purview of the review authority. Further, a presumption of technical feasibility may be made by the review authority based solely on technology transfer. For example, in the case of add-on controls, decisions of this type would be made by comparing the physical and chemical characteristics of the exhaust gas stream from the unit under review to those of the unit from which the technology is to be transferred. Unless significant differences between source types exist that are pertinent to the successful operation of the control device, the control option is presumed to be technically feasible unless the source can present information to the contrary.

Within the context of the top-down procedure, an applicant addresses the issue of technical feasibility in asserting that a control option identified in Step 1 is technically infeasible. In this instance, the applicant should make a factual demonstration of infeasibility based on commercial unavailability and/or unusual circumstances which exist with application of the control to the applicant's emission units. Generally, such a demonstration would involve an evaluation of the pollutant-bearing gas stream characteristics and the capabilities of the technology. Also a showing of unresolvable technical difficulty with applying the control would constitute a showing of technical infeasibility (e.g., size of the unit, location of the proposed site, and operating problems related to specific circumstances of the source). Where the resolution of technical difficulties is a matter of cost, the applicant should consider the technology as technically feasible. The economic feasibility of a control alternative is reviewed in the economic impacts portion of the BACT selection process.

A demonstration of technical infeasibility is based on a technical assessment considering physical, chemical and engineering principles and/or empirical data showing that the technology would not work on the emissions unit under review, or that unresolvable technical difficulties would preclude the successful deployment of the technique. Physical modifications needed to resolve technical obstacles do not in and of themselves provide a justification for eliminating the control technique on the basis of technical infeasibility. However, the cost of such modifications can be considered in estimating cost and economic impacts which, in turn, may form the basis for eliminating a control technology (see later discussion at V.D.2).

Vendor guarantees may provide an indication of commercial availability and the technical feasibility of a control technique and could contribute to a determination of technical feasibility or technical infeasibility, depending on circumstances. However, EPA does not consider a vendor guarantee alone to be sufficient justification that a control option will work. Conversely, lack of a vendor guarantee by itself does not present sufficient justification that a control option or an emissions limit is technically infeasible. Generally, decisions about technical feasibility will be based on chemical, and engineering analyses (as discussed above) in conjunction with information about vendor guarantees.

A possible outcome of the top-down BACT procedures discussed in this document is the evaluation of multiple control technology alternatives which result in essentially equivalent emissions. It is not EPA's intent to encourage evaluation of unnecessarily large numbers of control alternatives for every emissions unit. Consequently, judgment should be used in deciding what alternatives will be evaluated in detail in the impacts analysis (Step 4) of the top-down procedure discussed in a later section. For example, if two or more control techniques result in control levels that are essentially identical considering the uncertainties of emissions factors and other parameters pertinent to estimating performance, the source may wish to point this out and make a case for evaluation and use only of the less costly of these options. The scope of the BACT analysis should be narrowed in this way

only if there is a negligible difference in emissions and collateral environmental impacts between control alternatives. Such cases should be discussed with the reviewing agency before a control alternative is dismissed at this point in the BACT analysis due to such considerations.

It is encouraged that judgments of this type be discussed during a preapplication meeting between the applicant and the review authority. In this way, the applicant can be better assured that the analysis to be conducted will meet BACT requirements. The appropriate time to hold such a meeting during the analysis is following the completion of the control hierarchy discussed in the next section.

Summary of Key Points

In summary, important points to remember in assessing technical feasibility of control alternatives include:

- ! A control technology that is "demonstrated" for a given type or class of sources is assumed to be technically feasible unless source-specific factors exist and are documented to justify technical infeasibility.
- ! Technical feasibility of technology transfer control candidates generally is assessed based on an evaluation of pollutant-bearing gas stream characteristics for the proposed source and other source types to which the control had been applied previously.
- ! Innovative controls that have not been demonstrated on any source type similar to the proposed source need not be considered in the BACT analysis.
- ! The applicant is responsible for providing a basis for assessing technical feasibility or infeasibility and the review authority is responsible for the decision on what is and is not technically feasible.

IV. C. RANKING THE TECHNICALLY FEASIBLE ALTERNATIVES TO ESTABLISH A CONTROL HIERARCHY (STEP 3)

Step 3 involves ranking all the technically feasible control alternatives

which have been previously identified in Step 2. For the regulated pollutant and emissions unit under review, the control alternatives are ranked-ordered from the most to the least effective in terms of emission reduction potential. Later, once the control technology is determined, the focus shifts to the specific limits to be met by the source.

Two key issues that must be addressed in this process include:

- ! What common units should be used to compare emissions performance levels among options?
- ! How should control techniques that can operate over a wide range of emission performance levels (e.g., scrubbers, etc.) be considered in the analysis?

IV. C. 1. CHOICE OF UNITS OF EMISSIONS PERFORMANCE TO COMPARE LEVELS AMONGST CONTROL OPTIONS

In general, this issue arises when comparing inherently lower-polluting processes to one another or to add-on controls. For example, direct comparison of powdered (and low-VOC) coatings and vapor recovery and control systems at a metal furniture finishing operation is difficult because of the different units of measure for their effectiveness. In such cases, it is generally most effective to express emissions performance as an average steady state emissions level per unit of product produced or processed. Examples are:

- ! pounds VOC emission per gallons of solids applied,
- ! pounds PM emission per ton of cement produced,
- ! pounds SO2 emissions per million Btu heat input, and
- ! pounds SO2 emission per kilowatt of electric power produced,

Calculating annual emissions levels (tons/yr) using these units becomes straightforward once the projected annual production or processing rates are known. The result is an estimate of the annual pollutant emissions that the source or emissions unit will emit. Annual "potential" emission projections are calculated using the source's maximum design capacity and full year round operation (8760 hours), unless the final permit is to include federally enforceable conditions restricting the source's capacity or hours of operation. However, emissions estimates used for the purpose of calculating and comparing the cost effectiveness of a control option are based on a different approach (see section V.D. 2. b. COST EFFECTIVENESS).

IV. C. 2. CONTROL TECHNIQUES WITH A WIDE RANGE OF EMISSIONS PERFORMANCE LEVELS

The objective of the top-down BACT analysis is to not only identify the best control technology, but also a corresponding performance level (or in some cases performance range) for that technology considering source-specific factors. Many control techniques, including both add-on controls and inherently lower polluting processes can perform at a wide range of levels. Scrubbers, high and low efficiency electrostatic precipitators (ESPs), and low-VOC coatings are examples of just a few. It is not the EPA's intention to require analysis of each possible level of efficiency for a control technique, as such an analysis would result in a large number of options. Rather, the applicant should use the most recent regulatory decisions and performance data for identifying the emissions performance level(s) to be evaluated in all cases.

The EPA does not expect an applicant to necessarily accept an emission limit as BACT solely because it was required previously of a similar source type. While the most effective level of control must be considered in the

BACT analysis, different levels of control for a given control alternative can be considered. For example, the consideration of a lower level of control for a given technology may be warranted in cases where past decisions involved different source types. The evaluation of an alternative control level can also be considered where the applicant can demonstrate to the satisfaction of the permit agency demonstrate that other considerations show the need to evaluate the control alternative at a lower level of effectiveness.

Manufacturer's data, engineering estimates and the experience of other sources provide the basis for determining achievable limits. Consequently, in assessing the capability of the control alternative, latitude exists to consider any special circumstances pertinent to the specific source under review, or regarding the prior application of the control alternative. However, the basis for choosing the alternate level (or range) of control in the BACT analysis must be documented in the application. In the absence of a showing of differences between the proposed source and previously permitted sources achieving lower emissions limits, the permit agency should conclude that the lower emissions limit is representative for that control alternative.

In summary, when reviewing a control technology with a wide range of emission performance levels, it is presumed that the source can achieve the same emission reduction level as another source unless the applicant demonstrates that there are source-specific factors or other relevant information that provide a technical, economic, energy or environmental justification to do otherwise. Also, a control technology that has been eliminated as having an adverse economic impact at its highest level of performance, may be acceptable at a lesser level of performance. For example, this can occur when the cost effectiveness of a control technology at its

¹ In reviewing the BACT submittal by a source the permit agency may determine that an applicant should consider a control technology alternative otherwise eliminated by the applicant, if the operation of that control technology at a lower level of control (but still higher than the next control alternative. For example, while scrubber operating at 98% efficiency may be eliminated as BACT by the applicant due to source specific economic considerations, the scrubber operating in the 90% to 95% efficiency range may not have an adverse economic impact.

highest level of performance greatly exceeds the cost of that control technology at a somewhat lower level (or range) of performance.

IV. C. 3. ESTABLISHMENT OF THE CONTROL OPTIONS HIERARCHY

After determining the emissions performance levels (in common units) of each control technology option identified in Step 2, a hierarchy is established that places at the "top" the control technology option that achieves the lowest emissions level. Each other control option is then placed after the "top" in the hierarchy by its respective emissions performance level, ranked from lowest emissions to highest emissions (most effective to least stringent effective emissions control alternative).

From the hierarchy of control alternatives the applicant should develop a chart (or charts) displaying the control hierarchy and, where applicable,:

- ! expected emission rate (tons per year, pounds per hour);
- ! emissions performance level (e.g., percent pollutant removed, emissions per unit product, lb/MMbtu, ppm);
- ! expected emissions reduction (tons per year);
- ! economic impacts (total annualized costs, cost effectiveness, incremental cost effectiveness);
- ! environmental impacts (includes any significant or unusual other media impacts (e.g., water or solid waste), and the relative ability of each control alternative to control emissions of toxic or hazardous air contaminants);
- ! energy impacts (indicate any significant energy benefits or disadvantages).

This should be done for each pollutant and for each emissions unit (or grouping of similar units) subject to a BACT analysis. The chart is used in comparing the control alternatives during step 4 of the BACT selection process. Some sample charts are displayed in Table B-2 and Table B-3. Completed sample charts accompany the example BACT analyses provided in section VI.

At this point, it is recommended that the applicant contact the reviewing agency to determine whether the agency feels that any other applicable control alternative should be evaluated or if any issues require special attention in the BACT selection process.

IV. D. THE BACT SELECTION PROCESS (STEP 4)

After identifying and listing the available control options the next step is the determination of the energy, environmental, and economic impacts of each option and the selection of the final level of control. The applicant is responsible for presenting an evaluation of each impact along with appropriate supporting information. Consequently, both beneficial and adverse impacts should be discussed and, where possible, quantified. In general, the BACT analysis should focus on the direct impact of the control alternative.

Step 4 validates the suitability of the top control option in the listing for selection as BACT, or provides clear justification why the top candidate is inappropriate as BACT. If the applicant accepts the top alternative in the listing as BACT from an economic and energy standpoint, the applicant proceeds to consider whether collateral environmental impacts (e.g., emissions of unregulated air pollutants or impacts in other media) would justify selection of an alternative control option. If there are no outstanding issues regarding collateral environmental impacts, the analysis is ended and the results proposed as BACT. In the event that the top candidate

TABLE B-2. SAMPLE BACT CONTROL HIERARCHY

.		Range of control	Control level for BACT analysis	Emi ssi ons
Pollutant 	Technol ogy	(%)	(%)	limit
$S0_2$	First Alternative	80-95	95	15 ppm
	Second Alternative	80-95	90	30 ppm
	Third Alternative	70-85	85	45 ppm
	Fourth Alternative	40-80	75	75 ppm
	Fifth Alternative	50-85	70	90 ppm
	Baseline Alternative	-	-	_

TABLE B-3. SAMPLE SUMMARY OF TOP-DOWN BACT IMPACT ANALYSIS RESULTS

Pollutant/ Emissions Unit	Control alternative	Emissions (lb/hr,tpy)	Emissions reduction(a) (tpy)	Economic Impacts			Environmental Impacts		Energy Impacts
				Total annualized cost(b) (\$/yr)	Average Cost effectiveness(c) (\$/ton)	Incremental cost effectiveness(d) (\$/ton)	Toxics impact(e) (Yes/No)	Adverse environmental impacts(f) (Yes/No)	Incremental increase over baseline(g) (MMBtu/yr)
HOx/Unit A	Top Alternative Other Alternative(s) Baseline								
NOx/Unit B	Top Alternative Other Alternative(s) Baseline								
SO2/Unit A	Top Alternative Other Alternative(s) Baseline								
SO2/Unit B	Top Alternative Other Alternative(s) Baseline								

(a) Emissions reduction over baseline level.

(c) Average Cost Effectiveness is total annualized cost for the control option divided by the emissions reductions resulting from the option.

(e) Toxics impact means there is a toxics impact consideration for the control alternative.

(f) Adverse environmental impact means there is an adverse environmental impact consideration with the control alternative.

⁽b) Total annualized cost (capital, direct, and indirect) of purchasing, installing, and operating the proposed control alternative. A capital recovery factor approach using a real interest rate (i.e., absent inflation) is used to express capital costs in present-day annual costs.

⁽d) The incremental cost effectiveness is the difference in annualized cost for the control option and the next most effective control option divided by the difference in emissions reduction resulting from the respective alternatives.

⁽g) Energy impacts are the difference in total project energy requirements with the control alternative and the baseline expressed in equivalent millions of Btus per year.

is shown to be inappropriate, due to energy, environmental, or economic impacts, the rationale for this finding needs to be fully documented for the public record. Then, the next most effective alternative in the listing becomes the new control candidate and is similarly evaluated. This process continues until the control technology under consideration cannot be eliminated by any source-specific environmental, energy, or economic impacts which demonstrate that the alternative is inappropriate as BACT.

The determination that a control alternative to be inappropriate involves a demonstration that circumstances exist at the source which distinguish it from other sources where the control alternative may have been required previously, or that argue against the transfer of technology or application of new technology. Alternately, where a control technique has been applied to only one or a very limited number of sources, the applicant can identify those characteristic(s) unique to those sources that may have made the application of the control appropriate in those case(s) but not for the source under consideration. In showing unusual circumstances, objective factors dealing with the control technology and its application should be the focus of the consideration. The specifics of the situation will determine to what extent an appropriate demonstration has been made regarding the elimination of the more effective alternative(s) as BACT. In the absence of unusual circumstance, the presumption is that sources within the same category are similar in nature, and that cost and other impacts that have been borne by one source of a given source category may be borne by another source of the same source category.

IV. D. 1. ENERGY IMPACTS ANALYSIS

Applicants should examine the energy requirements of the control technology and determine whether the use of that technology results in any significant or unusual energy penalties or benefits. A source may, for example, benefit from the combustion of a concentrated gas stream rich in volatile organic compounds; on the other hand, more often extra fuel or electricity is required to power a control device or incinerate a dilute gas stream. If such benefits or penalties exist, they should be quantified. Because energy penalties or benefits can usually be quantified in terms of

additional cost or income to the source, the energy impacts analysis can, in most cases, simply be factored into the economic impacts analysis. However, certain types of control technologies have inherent energy penalties associated with their use. While these penalties should be quantified, so long as they are within the normal range for the technology in question, such penalties should not, in general, be considered adequate justification for nonuse of that technology.

Energy impacts should consider only direct energy consumption and not indirect energy impacts. For example, the applicant could estimate the direct energy impacts of the control alternative in units of energy consumption at the source (e.g., Btu, kWh, barrels of oil, tons of coal). The energy requirements of the control options should be shown in terms of total (and in certain cases also incremental) energy costs per ton of pollutant removed. These units can then be converted into dollar costs and, where appropriate, factored into the economic analysis.

As noted earlier, indirect energy impacts (such as energy to produce raw materials for construction of control equipment) generally are not considered. However, if the permit authority determines, either independently or based on a showing by the applicant, that the indirect energy impact is unusual or significant and that the impact can be well quantified, the indirect impact may be considered. The energy impact should still focus on the application of the control alternative and not a concern over general energy impacts associated with the project under review as compared to alternative projects for which a permit is not being sought, or as compared to a pollution source which the project under review would replace (e.g., it would be inappropriate to argue that a cogeneration project is more efficient in the production of electricity than the powerplant production capacity it would displace and, therefore, should not be required to spend equivalent costs for the control of the same pollutant).

The energy impact analysis may also address concerns over the use of locally scarce fuels. The designation of a scarce fuel may vary from region to region, but in general a scarce fuel is one which is in short supply

locally and can be better used for alternative purposes, or one which may not be reasonably available to the source either at the present time or in the near future.

IV. D. 2. COST/ECONOMIC IMPACTS ANALYSIS

Average and incremental cost effectiveness are the two economic criteria that are considered in the BACT analysis. Cost effectiveness, is the dollars per ton of pollutant emissions reduced. Incremental cost is the cost per ton reduced and should be considered in conjunction with total average effectiveness.

In the economical impacts analysis, primary consideration should be given to quantifying the cost of control and not the economic situation of the individual source. Consequently, applicants generally should not propose elimination of control alternatives on the basis of economic parameters that provide an indication of the affordability of a control alternative relative to the source. BACT is required by law. Its costs are integral to the overall cost of doing business and are not to be considered an afterthought. Consequently, for control alternatives that have been effectively employed in the same source category, the economic impact of such alternatives on the particular source under review should be not nearly as pertinent to the BACT decision making process as the average and, where appropriate, incremental cost effectiveness of the control alternative. Thus, where a control technology has been successfully applied to similar sources in a source category, an applicant should concentrate on documenting significant cost differences, if any, between the application of the control technology on those other sources and the particular source under review.

Cost effectiveness (dollars per ton of pollutant reduced) values above the levels experienced by other sources of the same type and pollutant, are taken as an indication that unusual and persuasive differences exist with respect to the source under review. In addition, where the cost of a control alternative for the specific source reviewed is within the range of normal costs for that control alternative, the alternative, in certain limited circumstances, may still be eligible for elimination. To justify elimination

of an alternative on these grounds, the applicant should demonstrate to the satisfaction of the permitting agency that costs of pollutant removal for the control alternative are disproportionately high when compared to the cost of control for that particular pollutant and source in recent BACT determinations. If the circumstances of the differences are adequately documented and explained in the application and are acceptable to the reviewing agency they may provide a basis for eliminating the control alternative.

In all cases, economic impacts need to be considered in conjunction with energy and environmental impacts (e.g., toxics and hazardous pollutant considerations) in selecting BACT. It is possible that the environmental impacts analysis or other considerations (as described elsewhere) would override the economic elimination criteria as described in this section. However, absent overriding environmental impacts concerns or other considerations, an acceptable demonstration of a adverse economic impact can be adequate basis for eliminating the control alternative.

IV. D. 2. a. ESTIMATING THE COSTS OF CONTROL

Before costs can be estimated, the control system design parameters must be specified. The most important item here is to ensure that the design parameters used in costing are consistent with emissions estimates used in other portions of the PSD application (e.g., dispersion modeling inputs and permit emission limits). In general, the BACT analysis should present vendor-supplied design parameters. Potential sources of other data on design parameters are BID documents used to support NSPS development, control technique guidelines documents, cost manuals developed by EPA, or control data in trade publications. Table B-4 presents some example design parameters which are important in determining system costs.

To begin, the limits of the area or process segment to be costed specified. This well defined area or process segment is referred to as the control system battery limits. The second step is to list and cost each major piece of equipment within the battery limits. The top-down BACT analysis should provide this list of costed equipment. The basis for equipment cost estimates also should be documented, either with data supplied by an equipment vendor (i.e., budget estimates or bids) or by a referenced source [such as the OAQPS Control Cost Manual (Fourth Edition), EPA 450/3-90-006, January 1990, Table B-4]. Inadequate documentation of battery limits is one of the most common reasons for confusion in comparison of costs of the same controls applied to similar sources. For control options that are defined as inherently lower-polluting processes (and not add-on controls), the battery limits may be the entire process or project.

Design parameters should correspond to the specified emission level. The equipment vendors will usually supply the design parameters to the applicant, who in turn should provide them to the reviewing agency. In order to determine if the design is reasonable, the design parameters can be compared with those shown in documents such as the <u>OAQPS Control Cost Manual</u>, <u>Control Technology for Hazardous Air Pollutants (HAPS) Manual</u> (EPA 625/6-86-014, September 1986), and background information documents for NSPS and NESHAP regulations. If the design specified does not appear reasonable, then the applicant should be requested to supply performance test data for the control technology in question applied to the same source, or a similar source.

TABLE B-4. EXAMPLE CONTROL SYSTEM DESIGN PARAMETERS

Control	Example Design parameters				
Wet Scrubbers	Scrubber liquor (water, chemicals, etc.) Gas pressure drop Liquid/gas ratio				
Carbon Absorbers	Specific chemical species Gas pressure drop lbs carbon/lbs pollutant				
Condensers	Condenser type Outlet temperature				
Incineration	Residence time Temperature				
Electrostatic Precipitator	Specific collection area (ft2/acfm) Voltage density				
Fabric Filter	Air to cloth ratio Pressure drop				
Selective Catalytic Reduction	Space velocity Ammonia to NOx molar ratio Pressure drop Catalyst life				

Once the control technology alternatives and achievable emissions performance levels have been identified, capital and annual costs are developed. These costs form the basis of the cost and economic impacts (discussed later) used to determine and document if a control alternative should be eliminated on grounds of its economic impacts.

Consistency in the approach to decision-making is a primary objective of the top-down BACT approach. In order to maintain and improve the consistency of BACT decisions made on the basis of cost and economic considerations, procedures for estimating control equipment costs are based on EPA's OAQPS Control cost Manual and are set forth in Appendix B of this document. Applicants should closely follow the procedures in the appendix and any deviations should be clearly presented and justified in the documentation of the BACT analysis.

Normally the submittal of very detailed and comprehensive project cost data is not necessary. However, where initial control cost projections on the part of the applicant appear excessive or unreasonable (in light of recent cost data) more detailed and comprehensive cost data may be necessary to document the applicant's projections. An applicant proposing the top alternative usually does not need to provide cost data on the other possible control alternatives.

Total cost estimates of options developed for BACT analyses should be on order of plus or minus 30 percent accuracy. If more accurate cost data are available (such as specific bid estimates), these should be used. However, these types of costs may not be available at the time permit applications are being prepared. Costs should also be site specific. Some site specific factors are costs of raw materials (fuel, water, chemicals) and labor. For example, in some remote areas costs can be unusually high. For example, remote locations in Alaska may experience a 40-50 percent premium on installation costs. The applicant should document any unusual costing assumptions used in the analysis.

IV. D. 2. b. COST EFFECTIVENESS

Cost effectiveness is the economic criterion used to assess the potential for achieving an objective at least cost. Effectiveness is measured in terms of tons of pollutant emissions removed. Cost is measured in terms of annualized control costs.

The Cost effectiveness calculations can be conducted on an average, or incremental basis. The resultant dollar figures are sensitive to the number of alternatives costed as well as the underlying engineering and cost parameters. There are limits to the use of cost-effectiveness analysis. For example, cost-effectiveness analysis should not be used to set the environmental objective. Second, cost-effectiveness should, in and of itself, not be construed as a measure of adverse economic impacts. There are two measures of cost-effectiveness that will be discussed in this section: (1) average cost-effectiveness, and (2) incremental cost-effectiveness.

Average Cost Effectiveness

Average cost effectiveness (total annualized costs of control divided by annual emission reductions, or the difference between the baseline emission rate and the controlled emission rate) is a way to present the costs of control. Average cost effectiveness is calculated as shown by the following formula:

Average cost Effectiveness (dollars per ton removed) =

<u>Control option annualized cost</u>
Baseline emissions rate - Control option emissions rate

Costs are calculated in (annualized) dollars per year (\$/yr) and emissions rates are calculated in tons per year (tons/yr). The result is a cost effectiveness number in (annualized) dollars per ton (\$/ton) of pollutant removed.

Calculating Baseline Emissions

The baseline emissions rate represents a realistic scenario of upper boundary uncontrolled emissions for the source. The NSPS/NESHAP requirements or the application of controls, including other controls necessary to comply with State or local air pollution regulations, are not considered in calculating the baseline emissions. In other words, baseline emissions are essentially uncontrolled emissions, calculated using realistic upper boundary operating assumptions. When calculating the cost effectiveness of adding post process emissions controls to certain inherently lower polluting processes, baseline emissions may be assumed to be the emissions from the lower polluting process itself. In other words, emission reduction credit can be taken for use of inherently lower polluting processes.

source operates in an absolute worst case manner all the time. For example, in developing a realistic upper boundary case, baseline emissions calculations can also consider inherent physical or operational constraints on the source. Such constraints should accurately reflect the true upper boundary of the source's ability to physically operate and the applicant should submit documentation to verify these constraints. If the applicant does not adequately verify these constraints, then the reviewing agency should not be compelled to consider these constraints in calculating baseline emissions. In addition, the reviewing agency may require the applicant to calculate cost

Estimating realistic upper-bound case scenario does not mean that the

effectiveness based on values exceeding the upper boundary assumptions to determine whether or not the assumptions have a deciding role in the BACT determination. If the assumptions have a deciding role in the BACT determination, the reviewing agency should include enforceable conditions in the permit to assure that the upper bound assumptions are not exceeded.

For example, VOC emissions from a storage tank might vary significantly with temperature, volatility of liquid stored, and throughput. In this case, potential emissions would be overestimated if annual VOC emissions were estimated by extrapolating over the course of a year VOC emissions based solely on the hottest summer day. Instead, the range of expected temperatures should be considered in determining annual baseline emissions. Likewise, potential emissions would be overestimated if one assumed that gasoline would be stored in a storage tank being built to feed an oil-fired power boiler or such a tank will be continually filled and emptied. On the other hand, an upper bound case for a storage tank being constructed to store and transfer liquid fuels at a marine terminal should consider emissions based on the most volatile liquids at a high annual throughput level since it would not be unrealistic for the tank to operate in such a manner.

In addition, historic upper bound operating data, typical for the source or industry, may be used in defining baseline emissions in evaluating the cost effectiveness of a control option for a specific source. For example, if for a source or industry, historical upper bound operations call for two shifts a day, it is not necessary to assume full time (8760 hours) operation on an annual basis in calculating baseline emissions. For comparing cost effectiveness, the same realistic upper boundary assumptions must, however, be used for both the source in question and other sources (or source categories) that will later be compared during the BACT analysis.

For example, suppose (based on verified historic data regarding the industry in question) a given source can be expected to utilize numerous colored inks over the course of a year. Each color ink has a different VOC content ranging from a high VOC content to a relatively low VOC content. The source verifies that its operation will indeed call for the application of numerous color inks. In this case, it is more realistic for the baseline

emission calculation for the source (and other similar sources) to be based on the expected mix of inks that would be expected to result in an upper boundary case annual VOC emissions rather than an assumption that only one color (i.e, the ink with the highest VOC content) will be applied exclusively during the whole year.

In another example, suppose sources in a particular industry historically operate at most at 85 percent capacity. For BACT cost effectiveness purposes (but **mot** for applicability), an applicant may calculate cost effectiveness using 85 percent capacity. However, in comparing costs with similar sources, the applicant must consistently use an 85 percent capacity factor for the cost effectiveness of controls on those other sources.

Although permit conditions are normally used to make operating assumptions enforceable, the use of "standard industry practice" parameters for cost effectiveness calculations (but **not** applicability determinations) can be acceptable without permit conditions. However, when a source projects operating parameters (e.g., limited hours of operation or capacity utilization, type of fuel, raw materials or product mix or type) that are lower than standard industry practice or which have a deciding role in the BACT determination, then these parameters or assumptions must be made enforceable with permit conditions. If the applicant will not accept enforceable permit conditions, then the reviewing agency should use the absolute worst case uncontrolled emissions in calculating baseline emissions. This is necessary to ensure that the permit reflects the conditions under which the source intends to operate.

For example, the baseline emissions calculation for an emergency standby generator may consider the fact that the source does not intend to operate more than 2 weeks a year. On the other hand, baseline emissions associated with a base-loaded turbine would not consider limited hours of operation. This produces a significantly higher level of baseline emissions than in the case of the emergency/standby unit and results in more cost effective controls. As a consequence of the dissimilar baseline emissions, BACT for the

two cases could be very different. Therefore, it is important that the applicant confirm that the operational assumptions used to define the source's baseline emissions (and BACT) are genuine. As previously mentioned, this is usually done through enforceable permit conditions which reflect limits on the source's operation which were used to calculate baseline emissions.

In certain cases, such explicit permit conditions may not be necessary. For example, a source for which continuous operation would be a physical impossibility (by virtue of its design) may consider this limitation in estimating baseline emissions, without a direct permit limit on operations. However, the permit agency has the responsibility to verify that the source is constructed and operated consistent with the information and design specifications contained in the permit application.

For some sources it may be more difficult to define what emissions level actually represents uncontrolled emissions in calculating baseline emissions. For example, uncontrolled emissions could theoretically be defined for a spray coating operation as the maximum VOC content coating at the highest possible rate of application that the spray equipment could physically process, (even though use of such a coating or application rate would be unrealistic for the source). Assuming use of a coating with a VOC content and application rate greater than expected is unrealistic and would result in an overestimate in the amount of emissions reductions to be achieved by the installation of various control options. Likewise, the cost effectiveness of the options could consequently be greatly underestimated. To avoid these problems, uncontrolled emission factors should be represented by the highest realistic VOC content of

the types of coatings and highest realistic application rates that would be used by the source, rather than by highest VOC based coating materials or rate of application in general.

Conversely, if uncontrolled emissions are underestimated, emissions reductions to be achieved by the various control options would also be underestimated and their cost effectiveness overestimated. For example, this type of situation occurs in the previous example if the baseline for the above

coating operation was based on a VOC content coating or application rate that is too low [when the source had the ability and intent to utilize (even infrequently) a higher VOC content coating or application rate].

Incremental Cost Effectiveness

In addition to the average cost effectiveness of a control option, incremental cost effectiveness between control options should also be calculated. The incremental cost effectiveness should be examined in combination with the total cost effectiveness in order to justify elimination of a control option. The incremental cost effectiveness calculation compares the costs and emissions performance level of a control option to those of the next most stringent option, as shown in the following formula:

Incremental Cost (dollars per incremental ton removed) =

<u>Total costs (annualized) of control option - Total costs (annualized) of next control option</u>

Next control option emission rate - Control option emissions rate

Care should be exercised in deriving incremental costs of candidate control options. Incremental cost-effectiveness comparisons should focus on annualized cost and emission reduction differences between **dominant** alternatives. Dominant set of control alternatives are determined by generating what is called the envelope of least-cost alternatives. This is a graphical plot of total annualized costs for a total emissions reductions for all control alternatives identified in the BACT analysis (see Figure B-1).

For example, assume that eight technically available control options for analysis are listed in the BACT hierarchy. These are represented as A through H in Figure B-1. In calculating incremental costs, the analysis should only be conducted for control options that are dominant among all possible options. In Figure B-1, the dominant set of control options, A, B, D, F, G, and H, represent the least-cost envelope depicted by the curvilinear line connecting them. Points C and E are inferior options and should not be considered in the

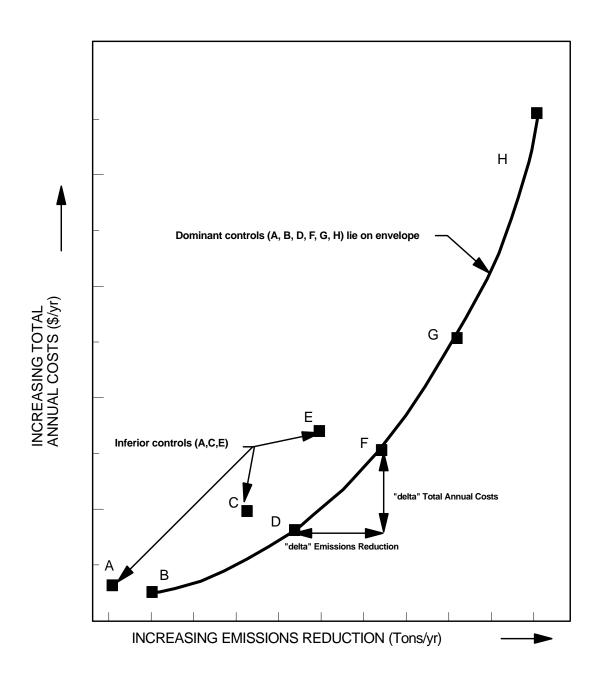


Figure B-1. LEAST-COST ENVELOPE

derivation of incremental cost effectiveness. Points A, C and E represent inferior controls because B will buy more emissions reduction for less money than A; and similarly, D and F will by more reductions for less money than E, respectively.

Consequently, care should be taken in selecting the dominant set of controls when calculating incremental costs. First, the control options need to be rank ordered in ascending order of annualized total costs. Then, as Figure B-1 illustrates, the most reasonable smooth curve of the control options is plotted. The incremental cost effectiveness is then determined by the difference in total annual costs between two contiguous options divided by the difference in emissions reduction. An example is illustrated in Figure B-1 for the incremental cost effectiveness for control option F. The vertical distance, "delta" Total Costs Annualized, divided by the horizontal distance, "delta" Emissions Reduced (tpy), would be the measure of the incremental cost effectiveness for option F.

A comparison of incremental costs can also be useful in evaluating the economic viability of a specific control option over a range of efficiencies. For example, depending on the capital and operational cost of a control device, total and incremental cost may vary significantly (either increasing or decreasing) over the operation range of a control device.

As a precaution, differences in incremental costs among dominant alternatives cannot be used by itself to argue one dominant alternative is preferred to another. For example, suppose dominant alternative is preferred to another. For example, suppose dominant alternatives B, D and F on the least-cost envelope (see Figure B-1) are identified as alternatives for a BACT analysis. We may observe the incremental cost effectiveness between dominant alternative B and D is \$500 per ton whereas between dominant alternative D and F is \$1000 per ton. Alternative D does <u>not</u> dominate alternative F. Both alternatives are dominant and hence on the least cost envelope. Alternative D cannot legitimately be preferred to F on grounds of incremental cost effectiveness.

In addition, when evaluating the total or incremental cost effectiveness of a control alternative, reasonable and supportable assumptions regarding control efficiencies should be made. An unrealistically low assessment of the emission reduction potential of a certain technology could result in inflated cost effectiveness figures.

The final decision regarding the reasonableness of calculated cost effectiveness values will be made by the review authority considering previous regulatory decisions. Study cost estimates used in BACT are typically accurate to \pm 20 to 30 percent. Therefore, control cost options which are within \pm 20 to 30 percent of each other should generally be considered to be indistinguishable when comparing options.

IV. D. 2. c. DETERMINING AN ADVERSE ECONOMIC IMPACT

It is important to keep in mind that BACT is primarily a technologybased standard. In essence, if the cost of reducing emissions with the top control alternative, expressed in dollars per ton, is on the same order as the cost previously borne by other sources of the same type in applying that control alternative, the alternative should initially be considered economically achievable, and therefore acceptable as BACT. However, unusual circumstances may greatly affect the cost of controls in a specific application. If so they should be documented. An example of an unusual circumstance might be the unavailability in an arid region of the large amounts of water needed for a scrubbing system. Acquiring water from a distant location might add unreasonable costs to the alternative, thereby justifying its elimination on economic grounds. Consequently, where unusual factors exist that result in cost/economic impacts beyond the range normally incurred by other sources in that category, the technology can be eliminated provided the applicant has adequately identified the circumstances, including the cost or other analyses, that show what is significantly different about the proposed source.

Where the cost of a control alternative for the specific source being reviewed is within the range of normal costs for that control alternative, the alternative may also be eligible for elimination in limited circumstances. This may occur, for example, where a control alternative has not been required as BACT (or its application as BACT has been extremely limited) and there is a clear demarcation between recent BACT control costs in that source category and the control costs for sources in that source category which have been driven by other constraining factors (e.g., need to meet a PSD increment or a NAAQS).

To justify elimination of an alternative on these grounds, the applicant should demonstrate to the satisfaction of the permitting agency that costs of pollutant removal (e.g., dollars per total ton removed) for the control alternative are disproportionately high when compared to the cost of control for the pollutant in recent BACT determinations. Specifically, the applicant should document that the cost to the applicant of the control alternative is significantly beyond the range of recent costs normally associated with BACT for the type of facility (or BACT control costs in general) for the pollutant. This type of analysis should demonstrate that a technically and economically feasible control option is nevertheless, by virtue of the magnitude of its associated costs and limited application, unreasonable or otherwise not "achievable" as BACT in the particular case. Total and incremental cost effectiveness numbers are factored into this type of analysis. However, such economic information should be coupled with a comprehensive demonstration, based on objective factors, that the technology is inappropriate in the specific circumstance.

The economic impact portion of the BACT analysis should not focus on inappropriate factors or exclude pertinent factors, as the results may be misleading. For example, the capital cost of a control option may appear excessive when presented by itself or as a percentage of the total project cost. However, this type of information can be misleading. If a large emissions reduction is projected, low or reasonable cost effectiveness numbers may validate the option as an appropriate BACT alternative irrespective of the apparent high capital costs. In another example, undue focus on incremental cost effectiveness can give an impression that the cost of a control

alternative is unreasonably high, when, in fact, the total cost effectiveness, in terms of dollars per total ton removed, is well within the normal range of acceptable BACT costs.

IV. D. 3. ENVIRONMENTAL IMPACTS ANALYSIS

The environmental impacts analysis is not to be confused with the air quality impact analysis (i.e., ambient concentrations), which is an independent statutory and regulatory requirement and is conducted separately from the BACT analysis. The purpose of the air quality analysis is to demonstrate that the source (using the level of control ultimately determined to be BACT) will not cause or contribute to a violation of any applicable national ambient air quality standard or PSD increment. Thus, regardless of the level of control proposed as BACT, a permit cannot be issued to a source that would cause or contribute to such a violation. In contrast, the environmental impacts portion of the BACT analysis concentrates on impacts other than impacts on air quality (i.e., ambient concentrations) due to emissions of the regulated pollutant in question, such as solid or hazardous waste generation, discharges of polluted water from a control device, visibility impacts, or emissions of unregulated pollutants.

Thus, the fact that a given control alternative would result in only a slight decrease in ambient concentrations of the pollutant in question when compared to a less stringent control alternative should not be viewed as an adverse **environmental** impact justifying rejection of the more stringent control alternative. However, if the cost effectiveness of the more stringent alternative is exceptionally high, it may (as provided in section V. D. 2.) be considered in determining the existence of an adverse **economic** impact that would justify rejection of the more stringent alternative.

The applicant should identify any significant or unusual environmental impacts associated with a control alternative that have the potential to affect the selection or elimination of a control alternative. Some control technologies may have potentially significant secondary (i.e., collateral) environmental impacts. Scrubber effluent, for example, may affect water Similarly, emissions of water vapor from technologies quality and land use. using cooling towers may affect local visibility. Other examples of secondary environmental impacts could include hazardous waste discharges, such as spent catalysts or contaminated carbon. Generally, these types of environmental concerns become important when sensitive site-specific receptors exist or when the incremental emissions reduction potential of the top control is only marginally greater than the next most effective option. However, the fact that a control device creates liquid and solid waste that must be disposed of does not necessarily argue against selection of that technology as BACT, particularly if the control device has been applied to similar facilities elsewhere and the solid or liquid waste problem under review is similar to those other applications. On the other hand, where the applicant can show that unusual circumstances at the proposed facility create greater problems than experienced elsewhere, this may provide a basis for the elimination of that control alternative as BACT.

The procedure for conducting an analysis of environmental impacts should be made based on a consideration of site-specific circumstances. In general, however, the analysis of environmental impacts starts with the identification and quantification of the solid, liquid, and gaseous discharges from the control device or devices under review. This analysis of environmental impacts should be performed for the entire hierarchy of technologies (even if the applicant proposes to adopt the "top", or most stringent, alternative). However, the analysis need only address those control alternatives with any significant or unusual environmental impacts that have the potential to affect the selection or elimination of a control alternative. Thus, the relative environmental impacts (both positive and negative) of the various alternatives can be compared with each other and the "top" alternative.

Initially, a qualitative or semi-quantitative screening is performed to narrow the analysis to discharges with potential for causing adverse environmental effects. Next, the mass and composition of any such discharges should be assessed and quantified to the extent possible, based on readily available information. Pertinent information about the public or environmental consequences of releasing these materials should also be assembled.

IV. D. 3. a. EXAMPLES (Environmental Impacts)

The following paragraphs discuss some possible factors for considerations in evaluating the potential for an adverse other media impact.

! Water Impact

Relative quantities of water used and water pollutants produced and discharged as a result of use of each alternative emission control system relative to the "top" alternative would be identified. Where possible, the analysis would assess the effect on ground water and such local surface water quality parameters as ph, turbidity, dissolved oxygen, salinity, toxic chemical levels, temperature, and any other important considerations. The analysis should consider whether applicable water quality standards will be met and the availability and effectiveness of various techniques to reduce potential adverse effects.

! Solid Waste Disposal Impact

The quality and quantity of solid waste (e.g., sludges, solids) that must be stored and disposed of or recycled as a result of the application of each alternative emission control system would be compared with the quality and quantity of wastes created with the "top" emission control system. The composition and various other characteristics of the solid waste (such as permeability, water retention, rewatering of dried material, compression strength, leachability of dissolved ions, bulk density, ability to support vegetation growth and hazardous characteristics) which are significant with

regard to potential surface water pollution or transport into and contamination of subsurface waters or aquifers would be appropriate for consideration.

! Irreversible or Irretrievable Commitment of Resources

The BACT decision may consider the extent to which the alternative emission control systems may involve a trade-off between short-term environmental gains at the expense of long-term environmental losses and the extent to which the alternative systems may result in irreversible or irretrievable commitment of resources (for example, use of scarce water resources).

! Other Environmental Impacts

Significant differences in noise levels, radiant heat, or dissipated static electrical energy may be considered.

One environmental impact that could be examined is the trade-off between emissions of the various pollutants resulting from the application of a specific control technology. The use of certain control technologies may lead to increases in emissions of pollutants other than those the technology was designed to control. For example, the use of certain volatile organic compound (VOC) control technologies can increase nitrogen oxides (NOx) In this instance, the reviewing authority may want to give consideration to any relevant local air quality concern relative to the secondary pollutant (in this case NOx) in the region of the proposed source. For example, if the region in the example were nonattainment for NOx, a premium could be placed on the potential NOx impact. This could lead to elimination of the most stringent VOC technology (assuming it generated high quantities of NOx) in favor of one having less of an impact on ambient NOx concentrations. Another example is the potential for higher emissions of toxic and hazardous pollutants from a municipal waste combustor operating at a low flame temperature to reduce the formation of NOx. In this case the real concern to mitigate the emissions of toxic and hazardous emissions (via high

combustion temperatures) may well take precedent over mitigating NOx emissions through the use of a low flame temperature. However, in most cases (unless an overriding concern over the formation and impact of the secondary pollutant is clearly present as in the examples given), it is not expected that this type impact would affect the outcome of the decision.

Other examples of collateral environmental impacts would include hazardous waste discharges such as spent catalysts or contaminated carbon. Generally these types of environmental concerns become important when site-specific sensitive receptors exist or when the incremental emissions reduction potential of the top control option is only marginally greater than the next most effective option.

IV. D. 3. b. CONSIDERATION OF EMISSIONS OF TOXIC AND HAZARDOUS AIR POLLUTANTS

The generation or reduction of toxic and hazardous emissions, including compounds not regulated under the Clean Air Act, are considered as part of the environmental impacts analysis. Pursuant to the EPA Administrator's decision in North County Resource Recovery Associates, PSD Appeal No. 85-2 (Remand Order, June 3, 1986), a PSD permitting authority should consider the effects of a given control alternative on emissions of toxics or hazardous pollutants not regulated under the Clean Air Act. The ability of a given control alternative to control releases of unregulated toxic or hazardous emissions must be evaluated and may, as appropriate, affect the BACT decision. Conversely, hazardous or toxic emissions resulting from a given control technology should also be considered and may, as appropriate, also affect the BACT decision.

Because of the variety of sources and pollutants that may be considered in this assessment, it is not feasible for the EPA to provide highly detailed national guidance on performing an evaluation of the toxic impacts as part of the BACT determination. Also, detailed information with respect to the type and magnitude of emissions of unregulated pollutants for many source categories is currently limited. For example, a combustion source emits hundreds of substances, but knowledge of the magnitude of some of these

emissions or the hazards they produce is sparse. The EPA believes it is appropriate for agencies to proceed on a case-by-case basis using the best information available. Thus, the determination of whether the pollutants would be emitted in amounts sufficient to be of concern is one that the permitting authority has considerable discretion in making. However, reasonable efforts should be made to address these issues. For example, such efforts might include consultation with the:

- ! EPA Regional Office;
- ! Control Technology Center (CTC);
- ! National Air Toxics Information Clearinghouse;
- ! Air Risk Information Support Center in the Office of Air Quality Planning and Standards (OAQPS); and
- ! Review of the literature, such as; EPA-prepared compilations of emission factors.

Source-specific information supplied by the permit applicant is often the best source of information, and it is important that the applicant be made aware of its responsibility to provide for a reasonable accounting of air toxics emissions.

Similarly, once the pollutants of concern are identified, the permitting authority has flexibility in determining the methods by which it factors air toxics considerations into the BACT determination, subject to the obligation to make reasonable efforts to consider air toxics. Consultation by the review authority with EPA's implementation centers, particularly the CTC, is again advised.

It is important to note that several acceptable methods, including risk assessment, exist to incorporate air toxics concerns into the BACT decision. The depth of the toxics assessment will vary with the circumstances of the particular source under review, the nature and magnitude of the toxic pollutants, and the locality. Emissions of toxic or hazardous pollutant of concern to the permit agency should be identified and, to the extent possible, quantified. In addition, the effectiveness of the various control

alternatives in the hierarchy at controlling the toxic pollutant should be estimated and summarized to assist in making judgements about how potential emissions of toxic or hazardous pollutants may be mitigated through the selection of one control option over another. For example, the response to the Administrator made by EPA Region IX in its analysis of the North County permitting decision illustrates one of several approaches (for further information see the September 22, 1987 EPA memorandum from Mr. Gerald Emission titled "Implementation of North County Resource Recover PSD Remand" and July 28, 1988 EPA memorandum from Mr. John Calcagni titled "Supplemental guidance on Implementing the North County Prevention of Significant Deterioration (PSD) Remand").

Under a top-down BACT analysis, the control alternative selected as BACT will most likely reduce toxic emissions as well as the regulated pollutant. An example is the emissions of heavy metals typically associated with coal combustion. The metals generally are a portion of, or adsorbed on, the fine particulate in the exhaust gas stream. Collection of the particulate in a high efficiency fabric filter rather than a low efficiency electrostatic precipitator reduces criteria pollutant particulate matter emissions and toxic heavy metals emissions. Because in most instances the interests of reducing toxics coincide with the interests of reducing the pollutants subject to BACT, consideration of toxics in the BACT analysis generally amounts to quantifying toxic emission levels for the various control options.

In limited other instances, though, control of regulated pollutant emissions may compete with control of toxic compounds, as in the case of certain selective catalytic reduction (SCR) NOx control technologies. The SCR technology itself results in emissions of ammonia, which increase, generally speaking, with increasing levels of NOx control. It is the intent of the toxics screening in the BACT procedure to identify and quantify this type of toxic effect. Generally, toxic effects of this type will not necessarily be overriding concerns and will likely not to affect BACT decisions. Rather, the intent is to require a screening of toxics emissions effects to ensure that a possible overriding toxics issue does not escape notice.

On occasion, consideration of toxics emissions may support the selection of a control technology that yields less than the maximum degree of reduction in emissions of the regulated pollutant in question. An example is the municipal solid waste combustor and resource recovery facility that was the subject of the North County remand. Briefly, BACT for SO2 and PM was selected to be a lime slurry spray drier followed by a fabric filter. The combination yields good SO2 control (approximately 83 percent), good PM control (approximately 99.5 percent) and also removes acid gases (approximately 95 percent), metals, dioxins, and other unregulated pollutants. In this instance, the permitting authority determined that good balanced control of regulated and unregulated pollutants took priority over achieving the maximum degree of emissions reduction for one or more regulated pollutants.

Specifically, higher levels (up to 95 percent) of SO2 control could have been obtained by a wet scrubber.

IV. E. SELECTING BACT (STEP 5)

The most effective control alternative not eliminated in Step 4 is selected as BACT.

It is important to note that, regardless of the control level proposed by the applicant as BACT, the ultimate BACT decision is made by the permit issuing agency after public review. The applicant's role is primarily to provide information on the various control options and, when it proposes a less stringent control option, provide a detailed rationale and supporting documentation for eliminating the more stringent options. It is the responsibility of the permit agency to review the documentation and rationale presented and; (1) ensure that the applicant has addressed all of the most effective control options that could be applied and; (2) determine that the applicant has adequately demonstrated that energy, environmental, or economic impacts justify any proposal to eliminate the more effective control options. Where the permit agency does not accept the basis for the proposed elimination of a control option, the agency may inform the applicant of the need for more information regarding the control option. However, the BACT selection essentially should default to the highest level of control for which the

applicant could not adequately justify its elimination based on energy, environmental and economic impacts. If the applicant is unable to provide to the permit agency's satisfaction an adequate demonstration for one or more control alternatives, the permit agency should proceed to establish BACT and prepare a draft permit based on the most effective control option for which an adequate justification for rejection was not provided.

IV. F. OTHER CONSIDERATIONS

Once energy, environmental, and economic impacts have been considered, BACT can only be made more stringent by other considerations outside the normal scope of the BACT analysis as discussed under the above steps. Examples include cases where BACT does not produce a degree of control stringent enough to prevent exceedances of a national ambient air quality standard or PSD increment, or where the State or local agency will not accept the level of control selected as BACT and requires more stringent controls to preserve a greater amount of the available increment. A permit cannot be issued to a source that would cause or contribute to such a violation, regardless of the outcome of the BACT analysis. Also, States which have set ambient air quality standards at levels tighter than the federal standards may demand a more stringent level of control at a source to demonstrate compliance Another consideration which could override the with the State standards. selected BACT are legal constraints outside of the Clean Air Act requiring the application of a more stringent technology (e.g., a consent decree requiring a greater degree of control). In all cases, regardless of the rationale for the permit requiring a more stringent emissions limit than would have otherwise been chosen as a result of the BACT selection process, the emission limit in the final permit (and corresponding control alternative) represents BACT for the permitted source on a case-by-case basis.

The BACT emission limit in a new source permit is not set until the final permit is issued. The final permit is not issued until a draft permit has gone through public comment and the permitting agency has had an opportunity to consider any new information that may have come to light during the comment period. Consequently, in setting a proposed or final BACT limit,

the permit agency can consider new information it learns, including recent permit decisions, subsequent to the submittal of a complete application. This emphasizes the importance of ensuring that prior to the selection of a proposed BACT, all potential sources of information have been reviewed by the source to ensure that the list of potentially applicable control alternatives is complete (most importantly as it relates to any more effective control options than the one chosen) and that all considerations relating to economic, energy and environmental impacts have been addressed.

V. ENFORCEABILITY OF BACT

To complete the BACT process, the reviewing agency must establish an enforceable emission limit for each subject emission unit at the source and for each pollutant subject to review that is emitted from the source. If technological or economic limitations in the application of a measurement methodology to a particular emission unit would make an emissions limit infeasible, a design, equipment, work practice, operation standard, or combination thereof, may be prescribed. Also, the technology upon which the BACT emissions limit is based should be specified in the permit. These requirements should be written in the permit so that they are specific to the individual emission unit(s) subject to PSD review.

The emissions limits must be included in the proposed permit submitted for public comment, as well as the final permit. BACT emission limits or conditions must be met on a continual basis at all levels of operation (e.g., limits written in pounds/MMbtu or percent reduction achieved), demonstrate protection of short term ambient standards (limits written in pounds/hour) and be enforceable as a practical matter (contain appropriate averaging times, compliance verification procedures and recordkeeping requirements). Consequently, the permit must:

- ! be able to show compliance or noncompliance (i.e., through monitoring times of operation, fuel input, or other indices of operating conditions and practices); and
- ! specify a reasonable averaging time consistent with established reference methods, contain reference methods for determining compliance, and provide for adequate reporting and recordkeeping so that the permitting agency can determine the compliance status of the source.

VI. EXAMPLE BACT ANALYSES FOR GAS TURBINES

Note: The following example provided is for illustration only. The example source is fictitious and has been created to highlight many of the aspects of the top-down process. Finally, it must be noted that the cost data and other numbers presented in the example are used only to demonstrate the BACT decision making process. Cost data are used in a relative sense to compare control costs among sources in a source category or for a pollutant. Determination of appropriate costs is made on a case-by-case basis.

In this section a BACT analysis for a stationary gas turbine project is presented and discussed under three alternative operating scenarios:

- ! Example 1--Simple Cycle Gas Turbines Firing Natural Gas
- ! Example 2--Combined Cycle Gas Turbines Firing Natural Gas
- ! Example 3--Combined Cycle Gas Turbines Firing Distillate Oil

The purpose of the examples are to illustrate points to be considered in developing BACT decision criteria for the source under review and selecting BACT. They are intended to illustrate the process rather than provide universal guidance on what constitutes BACT for any particular source category. BACT must be determined on a case-by-case basis.

These examples are not based on any actual analyses performed for the purposes of obtaining a PSD permit. Consequently, the actual emission rates, costs, and design parameters used are neither representative of any actual case nor do they apply to any particular facility.

VI. A. EXAMPLE 1--SIMPLE CYCLE GAS TURBINES FIRING NATURAL GAS

VI. A. 1 PROJECT SUMMARY

Table B-5 presents project data, stationary gas design parameters, and uncontrolled emission estimates for the new source in example 1. The gas turbine is designed to provide peaking service to an electric utility. The planned operating hours are less than 1000 hours per year. Natural gas fuel will be fired. The source will be limited through enforceable conditions to the specified hours of operation and fuel type. The area where the source is to be located is in compliance for all criteria pollutants. No other changes are proposed at this facility, and therefore the net emissions change will be equal to the emissions shown on Table B-5. Only NOx emissions are significant (i.e., greater than the 40 tpy significance level for NOx) and a BACT analysis is required for NOx emissions only.

VI. A. 2. BACT ANALYSIS SUMMARY

VII. A. 2. a. CONTROL TECHNOLOGY OPTIONS

The first step in evaluating BACT is identifying all candidate control technology options for the emissions unit under review. Table B-6 presents the list of control technologies selected as potential BACT candidates. The first three control technologies, water or steam injection and selective catalytic reduction, were identified by a review of existing gas turbine facilities in operation. Selective noncatalytic reduction was identified as a potential type of control technology because it is an add-on NOx control which has been applied to other types of combustion sources.

TABLE B-5. EXAMPLE 1--COMBUSTION TURBINE DESIGN PARAMETERS

Characteristics							
Number of emissions units	1						
Unit Type	Gas Turbines						
Cycle Type	Simple-cycle						
Output	75 MW						
Exhaust temperature,	1, 000 °F						
Fuel (s)	Natural Gas						
Heat rate, Btu/kw hr	11, 000						
Fuel flow, Btu/hr	1,650 million						
Fuel flow, lb/hr	83, 300						
Servi ce Type	Peaki ng						
Operating Hours (per year)	1, 000						
Uncontrolled Emissions, tpy	y(a)						
NO_x	564 (169 ppm)						
SO_2	<1						
CO	4.6 (6 ppm)						
VOC	1						
PM	5 (0.0097 gr/dscf)						

⁽a) Based on 1000 hours per year of operation at full load

TABLE B-6. EXAMPLE 1--SUMMARY OF POTENTIAL NOx CONTROL TECHNOLOGY OPTIONS

	Typi cal control		Techni cally		
Control technology(a)	efficiency range (% reduction)	Simple cycle turbines	Combi ned cycl e gas turbi nes	Other combustion sources(c)	feasible on simple cycle turbines
Selective Catalytic Reductions	40-90	No	Yes	Yes	Yes(b)
Water Injection	30- 70	Yes	Yes	Yes	Yes
Steam Injection	30- 70	No	Yes	Yes	No
Low NOx Burner	30- 70	Yes	Yes	Yes	Yes
Selective Noncatalytic Reduction	20-50	No	Yes	Yes	No

⁽a) Ranked in order of highest to lowest stringency.

⁽b) Exhaust must be diluted with air to reduce its temperature to $600-750^{\circ}F$.

⁽c) Boiler incinerators, etc.

In this example, the control technologies were identified by the applicant based on a review of the BACT/LAER Clearinghouse, and discussions with State agencies with experience permitting gas turbines in NOx nonattainment areas. A preliminary meeting with the State permit issuing agency was held to determine whether the permitting agency felt that any other applicable control technologies should be evaluated and they agreed on the proposed control hierarchy.

VI. A. 2. b. TECHNICAL FEASIBILITY CONSIDERATIONS

Once potential control technologies have been identified, each technology is evaluated for its technical feasibility based on the characteristics of the source. Because the gas turbines in this example are intended to be used for peaking service, a heat recovery steam generator (HRSG) will not be included. A HRSG recovers heat from the gas turbine exhaust to make steam and increase overall energy efficiency. A portion of the steam produced can be used for steam injection for NOx control, sometimes increasing the effectiveness of the net injection control system the electrical demands of the grid dictate that the turbine will be brought on line only for short periods of time to meet peak demands. Due to the lag time required to bring a heat recovery steam generator on line, it is not technically feasible to use a HRSG at the facility. Use of an HRSG in this instance was shown to interfere with the performance of the unit for peaking service, which requires immediate response times for the turbine. Although it was shown that a HRSG was not feasible and therefore not available, water and steam are readily available for NOx control since the turbine will be located near an existing steam generating powerplant.

The turbine type and, therefore, the turbine model selection process, affects the achievability of NOx emissions limits. Factors which the customer considered in selecting the proposed turbine model were outlined in the application as: the peak demand which must be met, efficiency of the gas turbine, reliability requirements, and the experience of the utility with the operation and maintenance service of the particular manufacturer and turbine design. In this example, the proposed turbine is equipped with a combustor

designed to achieve an emission level, at 15 percent 02, of 25 ppm N0x with steam injection or 42 ppm with water injection.²

Selective noncatalytic reduction (SNCR) was eliminated as technically infeasible and therefore not available, because this technology requires a flue gas temperature of 1300 to 2100°F. The exhaust from the gas turbines will be approximately 1000°F, which is below the required temperature range.

Selective catalytic reduction (SCR) was evaluated and no basis was found to eliminate this technology as technically infeasible. However, there are no known examples where SCR technology has been applied to a simple-cycle gas turbine or to a gas turbine in peaking service. In all cases where SCR has been applied, there was an HRSG which served to reduce the exhaust temperature to the optimum range of 600-750oF and the gas turbine was operated continuously. Consequently, application of SCR to a simple cycle turbine involves special circumstances. For this example, it is assumed that dilution air can be added to the gas turbine exhaust to reduce its temperature. However, the dilution air will make the system more costly due to higher gas flows, and may reduce the removal efficiency because the NOx concentration at the inlet will be reduced. Cost considerations are considered later in the analysis.

VI. A. 2. c. CONTROL TECHNOLOGY HIERARCHY

After determining technical feasibility, the applicant selected the control levels for evaluation shown in Table B-7. Although the applicant

 $^{^{\}rm 2}$ For some gas turbine models, 25 ppm is not achievable with either water or steam injection.

TABLE B-7. EXAMPLE 1--CONTROL TECHNOLOGY HIERARCHY

	Emissions Limits		
Control Technology	ppm(a)	TPY	
Steam Injection plus SCR	13	44	
Steam Injection at maximum ^(b) design rate	25	84	
Water Injection at maximum ^(b) design rate	42	140	
Steam Injection to meet NSPS	93	312	

⁽a) Corrected to 15 percent oxygen.

⁽b) Water to fuel ratio.

reported that some sites in California have achieved levels as low as 9 ppm, at this facility a 13 ppm level was determined to be the feasible limit with SCR. This decision is based on the lowest achievable level with steam injection of 25 ppm and an SCR removal efficiency of 50 percent. Even though the reported removal efficiencies for SCR are up to 90 percent at some facilities, at this facility the actual NOx concentration at the inlet to the SCR system will only be approximately 17 ppm (at actual conditions) due to the dilution air required. Also the inlet concentrations, flowrates, and temperatures will vary due to the high frequency of startups. These factors make achieving the optimum 90 percent NOx removal efficiency unrealistic. Based on discussions with SCR vendors, the applicant has established a 50 percent removal efficiency as the highest level achievable, thereby resulting in a 13 ppm level (i.e., 50 percent of 25 ppm).

The next most stringent level achievable would be steam injection at the maximum water-to-fuel ratio achievable by the unit within its design operating range. For this particular gas turbine model, that level is 25 ppm as supported by vendor NOx emissions guarantees and unit test data. The applicant provided documentation obtained from the gas turbine manufacturer³ verifying ability to achieve this range.

After steam injection the next most stringent level of control would be water injection at the maximum water-to-fuel ratio achievable by the unit within its design operating range. For this particular gas turbine model, that level is 42 ppm as supported by vendor NOx emissions guarantees and actual unit test data. The applicant provided documentation obtained from the gas turbine manufacturer verifying ability to achieve this range.

The least stringent level evaluated by the applicant was the current NSPS for utility gas turbines. For this model, that level is 93 ppm at 15 percent 02. By definition, BACT can be no less stringent than NSPS.

 $^{^3}$ It should be noted that achievability of the $\rm NO_x$ limits is dependent on the turbine model, fuel, type of wet injection (water or steam), and system design. Not all gas turbine models or fuels can necessarily achieve these levels.

Therefore, less stringent levels are not evaluated.

VI. A. 2. d. IMPACTS ANALYSIS SUMMARY

The next steps completed by the applicant were the development of the cost, economic, environmental and energy impacts of the different control alternatives. Although the top-down process would allow for the selection of the top alternative without a cost analysis, the applicant felt cost/economic impacts were excessive and that appropriate documentation may justify the elimination of SCR as BACT and therefore chose to quantify cost and economic impacts. Because the technologies in this case are applied in combination, it was necessary to quantify impacts for each of the alternatives. The impact estimates are shown in Table B-8. Adequate documentation of the basis for the impacts was determined to be included in the PSD permit application.

The incremental cost impacts shown are the cost of the alternative compared to the next most stringent control alternative. Figure B-2 is a plot of the least-cost envelope defined by the list of control options.

VI. A. 2. e. TOXICS ASSESSMENT

If SCR were applied, potential toxic emissions of ammonia could occur. Ammonia emissions resulting from application of SCR could be as large as 20 tons per year. Application of SCR would reduce NOx by an additional 20 tpy over steam injection alone (25 ppm) (not including ammonia emissions).

Another environmental impact considered was the spent catalyst which would have to be disposed of at certain operating intervals. The catalyst contains vanadium pentoxide, which is listed as a hazardous waste under RCRA regulations (40 CFR 261.3). Disposal of this waste creates an additional economic and environmental burden. This was considered in the applicant's proposed BACT determination.

DRAFT OCTOBER 1990

TABLE B-8. EXAMPLE 1--SUMMARY OF TOP-DOWN BACT IMPACT ANALYSIS RESULTS FOR NO.

	Emiss	ions pe	r Turbine		Economi	ic Impacts	nergy Impacts	Environmental Impacts		
Control alternative	Emiss (lb/hr	sions) (tpy)	Emissions reduction(a) (tpy)	Installed capital cost(b) (\$)	Total annualized cost(c) (\$/yr)	Cost effectiveness over baseline(d) (\$/ton)	<pre>Incremental cost effectiveness(e) (\$/ton)</pre>	Incremental increase over baseline(f) (MMBtu/yr)	Toxics impact (Yes/No)	Adverse environmental impact (Yes/No)
13 ppm Alternative	44	22	260	11,470,000	1,717,000(g) 6,600	56,200	464,000	Yes	No
25 ppm Alternative	84	42	240	1,790,000	593,000	2,470	8,460	30,000	No	No
42 ppm Alternative	140	70	212	1,304,000	356,000	1,680	800	15,300	No	No
NSPS Alternative	312	156	126	927,000	288,000	2,285		8,000	No	No
Uncontrolled Baseline	564	282	-	-	-	-	-	-	-	-

⁽a) Emissions reduction over baseline control level.

⁽b) Installed capital cost relative to baseline.

⁽c) Total annualized cost (capital, direct, and indirect) of purchasing, installing, and operating the proposed control alternative. A capital recovery factor approach using a real interest rate (i.e., absent inflation) is used to express capital costs in present-day annual costs.

⁽d) Cost Effectiveness over baseline is equal to total annualized cost for the control option divided by the emissions reductions resulting from the uncontrolled baseline.

⁽e) The optional incremental cost effectiveness criteria is the same as the total cost effectiveness criteria except that the control alternative is considered relative to the next most stringent alternative rather than the baseline control alternative.

⁽f) Energy impacts are the difference in total project energy requirements with the control alternative and the baseline control alternative expressed in equivalent millions of Btus per year.

⁽g) Assued 10 year catalyst life since this turbine operates only 1000 hours per year. Assumptions made on catalyst life may have a profound affect upon cost effectiveness.

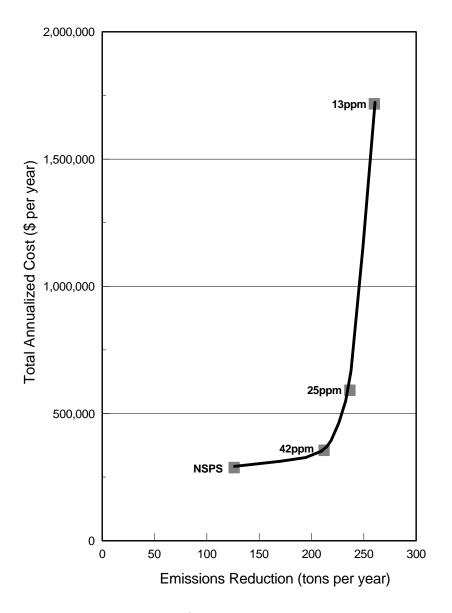


Figure B-2. Least-Cost Envelope for Example 1

VI. A. 2. f. RATIONALE FOR PROPOSED BACT

Based on these impacts, the applicant proposed eliminating the 13 ppm alternative as economically infeasible. The applicant documented that the cost effectiveness is high at 6,600 \$/ton, and well out of the range of recent BACT NOx control costs for similar sources. The incremental cost effectiveness of \$56,200 also is high compared to the incremental cost effectiveness of the next option.

The applicant documented that the other combustion turbine sources which have applied SCR have much higher operating hours (i.e., all were permitted as base-loaded units). Also, these sources had heat recovery steam generators so that the cost effectiveness of the application of SCR was lower. For this source, dilution air must be added to cool the flue gas to the proper temperature. This increases the cost of the SCR system relative to the same gas turbine with a HRSG. Therefore, the other sources had much lower cost impacts for SCR relative to steam injection alone, and much lower cost effectiveness numbers. Application of SCR would also result in emission of ammonia, a toxic chemical, of possibly 20 tons per year while reducing NOx emissions by 20 tons per year. The applicant asserted that, based on these circumstances, to apply SCR in this case would be an unreasonable burden compared to what has been done at other similar sources.

Consequently, the applicant proposed eliminating the SCR plus steam injection alternative. The applicant then accepted the next control alternative, steam injection to 25 ppmw. The use of steam injection was shown by the applicant to be consistent with recent BACT determinations for similar sources. The review authority concurred with the proposed elimination of SCR and the selection of a 25 ppmw limit as BACT. The use of steam injection was shown by the applicant to be consistent with recent BACT determinations for similar sources. The review authority concurred with the proposed elimination of SCR and the selection of a 25 ppmw limit as BACT.

VI. B. EXAMPLE 2-- COMBINED CYCLE GAS TURBINES FIRING NATURAL GAS

Table B-9 presents the design parameters for an alternative set of circumstances. In this example, two gas turbines are being installed. Also, the operating hours are 5000 per year and the new turbines are being added to meet intermediate loads demands. The source will be limited through enforceable conditions to the specified hours of operation and fuel type. In this case, HRSG units are installed. The applicable control technologies and control technology hierarchy are the same as the previous example except that no dilution is required for the gas turbine exhaust because the HRSG serves to reduce the exhaust temperature to the optimum level for SCR operation. Also, since there is no dilution required and fewer startups, the most stringent control option proposed is 9 ppm based on performance limits for several other natural gas fired baseload combustion turbine facilities.

Table B-10 presents the results of the cost and economic impact analysis for the example and Figure B-3 is a plot of the least-cost envelope defined by the list of control options. The incremental cost impacts shown are the cost of the alternative compared to the next most stringent control alternative. Due to the increased operating hours and design changes, the economic impacts of SCR are much lower for this case. There does not appear to be a persuasive argument for stating that SCR is economically infeasible. Cost effectiveness numbers are within the range typically required of this and other similar source types.

In this case, there would also be emissions of ammonia. However, now the magnitude of ammonia emissions, approximately 40 tons per year, is much lower than the additional NOx reduction achieved, which is 270 tons per year.

Under these alternative circumstances, PM emissions are also now above the significance level (i.e., greater than 25 tpy). The gas turbine

TABLE B-9. EXAMPLE 2--COMBUSTION TURBINE DESIGN PARAMETERS

Characteristics	
Number of emission units	2
Emission units	Gas Turbi ne
Cycl e Type	Combi ned-cycl e
Output	
Gas Turbines (2 @ 75 MW each)	150 MW
Steam Turbine (no emissions generated)	70 MW
Fuel (s)	Natural Gas
Gas Turbine Heat Rate, Btu/kw-hr	11,000 Btu/kw-hr
Fuel Flow per gas turbine, Btu/hr	1,650 million
Fuel Flow per gas turbine, lb/hr	83, 300
Servi ce Type	Intermediate
Hours per year of operation	5000
Uncontrolled Emissions per gas turbine, tpy (a)	(b)
NO_x	1,410 (169 ppm)
SO_2	<1
CO	23 (6 ppm)
voc	5
PM	25 (0.0097 gr/dscf)

⁽a) Based on 5000 hours per year of operation.

⁽b) Total uncontrolled emissions for the proposed project is equal to the pollutants uncontrolled emission rate multiplied by 2 turbines. For example, total $NO_x = (2 \text{ turbines}) \times 1410 \text{ tpy per turbine}) = 2820 \text{ tpy}$.

D R A F T OCTOBER 1990

TABLE B-10. EXAMPLE 2--SUMMARY OF TOP-DOWN BACT IMPACT ANALYSIS RESULTS FOR NO.

	Emissions per Turbine				Economic Impacts				Environmental Impacts	
Control alternative		ssions nr) (tpy)	Emissions reduction(a, (tpy)	Installed capital h) cost(b) (\$)	Total annualized cost(c) (\$/yr)	Cost effectiveness over baseline(d) (\$/ton)	Incremental cost effectiveness(e (\$/ton)	Incremental increase over baseline(f) (MMBtu/yr)	Toxics impact (Yes/No)	Adverse environmental impact (Yes/No)
9 ppm Alternative	30	75	1,335	10,980,000	3,380,000(g) 2,531	12,200	160,000	Yes	No
25 ppm Alternative	84	210	1,200	1,791,000	1,730,000	1,440	6,050	105,000	No	No
42 ppm Alternative	140	350	1,060	1,304,000	883,000	833	181	57,200	No	No
NSPS Alternative	312	780	630	927,000	805,000	1,280		27,000	No	No
Uncontrolled Baseline	564	1,410	-	-	-	-	-	-	-	-

- (a) Emissions reduction over baseline control level.
- (b) Installed capital cost relative to baseline.
- (c) Total annualized cost (capital, direct, and indirect) of purchasing, installing, and operating the proposed control alternative. A capital recovery factor approach using a real interest rate (i.e., absent inflation) is used to express capital costs in present-day annual costs.
- (d) Cost Effectiveness over baseline is equal to total annualized cost for the control option divided by the emissions reductions resulting from the uncontrolled baseline.
- (e) The optional incremental cost effectiveness criteria is the same as the total cost effectiveness criteria except that the control alternative is considered relative to the next most stringent alternative rather than the baseline control alternative.
- (f) Energy impacts are the difference in total project energy requirements with the control alternative and the baseline control alternative expressed in equivalent millions of Btus per year.
- (g) Assumes a 2 year catalyst life. Assumptions made on catalyst life may have a profound affect upon cost effectiveness.
- (h) Since the project calls for two turbines, actual project wide emissions reductions for an alternative will be equal to two times the reduction listed.

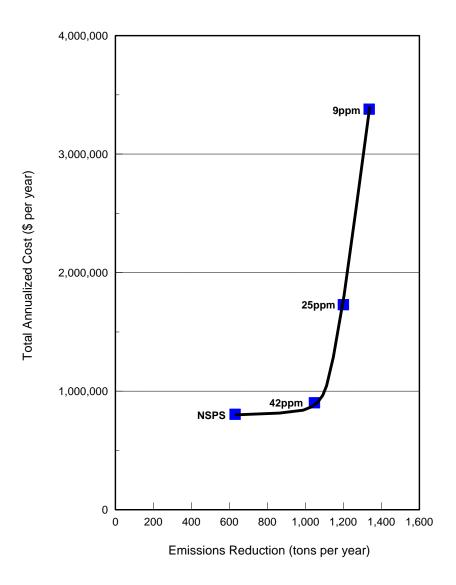


Figure B-3. Least-Cost Envelope for Example 2

combustors are designed to combust the fuel as completely as possible and therefore reduce PM to the lowest possible level. Natural gas contains no solids and solids are removed from the injected water. The PM emission rate without add-on controls is on the same order (0.009 gr/dscf) as that for other particulate matter sources controlled with stringent add-on controls (e.g., fabric filter). Since the applicant documented that precombustion or add-on controls for PM have never been required for natural gas fired turbines, the reviewing agency accepted the applicants analysis that natural gas firing was BACT for PM emissions and that no additional analysis of PM controls was required.

VI. C. EXAMPLE 3--COMBINED CYCLE GAS TURBINE FIRING DISTILLATE OIL

In this example, the same combined cycle gas turbines are proposed except that distillate oil is fired rather than natural gas. The reason is that natural gas is not available on site and there is no pipeline within a reasonable distance. The fuel change raises two issues; the technical feasibility of SCR in gas turbines firing sulfur bearing fuel, and NOx levels achievable with water injection while firing fuel oil.

In this case the applicant proposed to eliminate SCR as technically infeasible because sulfur present in the fuel, even at low levels, will poison the catalyst and quickly render it ineffective. The applicant also noted that there are no cases in the U.S. where SCR has been applied to a gas turbine firing distillate oil as the primary fuel.⁴

A second issue would be the most stringent NOx control level achievable with wet injection. For oil firing the applicant has proposed 42 ppm at 15 percent oxygen. Due to flame characteristics inherent with oil firing, and limits on the amount of water or steam that can be injected, 42 ppm is the lowest NOx emission level achievable with distillate oil firing. Since

⁴ Though this argument was considered persuasive in this case, advances in catalyst technology have now made SCR with oil firing technically feasible.

natural gas is not available and SCR is technically infeasible, 42 ppm is the most stringent alternative considered. Based on the cost effectiveness of wet injection, approximately 833 \$/ton, there is no economic basis to eliminate the 42 ppm option since this cost is well within the range of BACT costs for NOx control. Therefore, this option is proposed as BACT.

The switch to oil from gas would also result in SO2, CO, PM, and beryllium emissions above significance levels. Therefore, BACT analyses would also be required for these pollutants. These analyses are not shown in this example, but would be performed in the same manner as the BACT analysis for NOx.

VI. D. OTHER CONSIDERATIONS

The previous judgements concerning economic feasibility were in an area meeting NAAQS for both NOx and ozone. If the natural gas fired simple cycle gas turbine example previously presented were sited adjacent to a Class I area, or where air quality improvement poses a major challenge, such as next to a nonattainment area, the results may differ. In this case, even though the region of the actual site location is achieving the NAAQS, adherence to a local or regional NOx or ozone attainment strategy might result in the determination that higher costs than usual are appropriate. In such situations, higher costs (e.g., 6,600 \$/ton) may not necessarily be persuasive in eliminating SCR as BACT.

While it is not the intention of BACT to prevent construction, it is possible that local or regional air quality management concerns regarding the need to minimize the air quality impacts of new sources would lead the permitting authority to require a source to either achieve stringent emission control levels or, at a minimum, that control cost expenditures meet certain cost levels without consideration of the resultant economic impact to the source.

Besides local or regional air quality concerns, other site constraints may significantly impact costs of particular control technologies. For the

examples previously presented, two factors of concern are land and water availability.

The cost of the raw water is usually a small part of the cost of wet controls. However, gas turbines are sometimes located in remote locations. Though water can obviously be trucked to any location, the costs may be very high.

Land availability constraints may occur where a new source is being located at an existing plant. In these cases, unusual design and additional structural requirements could make the costs of control technologies which are commonly affordable prohibitively expensive. Such considerations may be pertinent to the calculations of impacts and ultimately the selection of BACT.